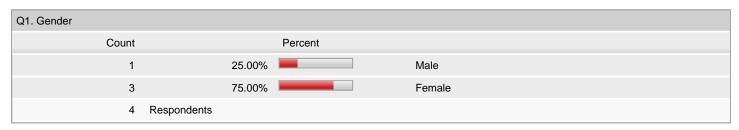
School of Education Alumni Survey 2020

Description:

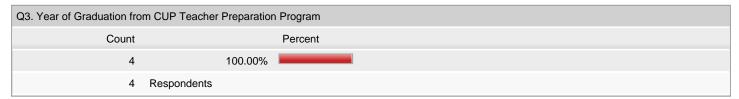
Date Created: 5/4/2020 9:06:21 AM

Date Range: 5/26/2020 12:00:00 AM - 8/24/2020 11:59:00 PM

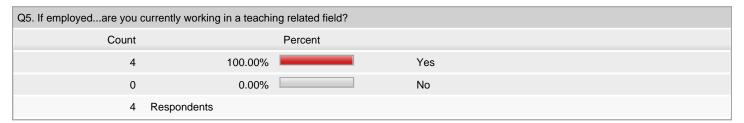
Total Respondents: 4

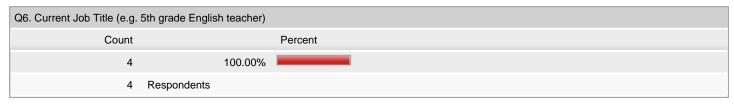


Q2. Race			
Count		Percent	
0	0.00%		American Indian or Alaska Native
0	0.00%		Asian or Pacific Islander
0	0.00%		African American / Black (non-Hispanic)
4	100.00%		Caucasian / White (non-Hispanic)
0	0.00%		Multiracial
0	0.00%		Other:
4	Respondents		



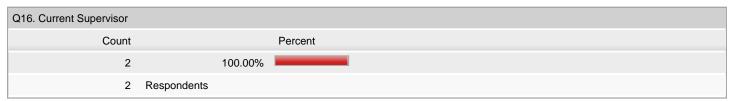
Q4. Current Employment S	Status		
Count		Percent	
3	75.00%		Employed Full-Time
1	25.00%		Employed Part-Time
0	0.00%		Serving in the Military
0	0.00%		Unemployed, seeking employment
0	0.00%		Not in Labor Force, not seeking employment
0	0.00%		Other:
4	Respondents		

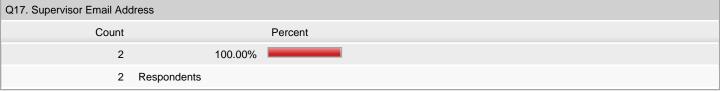


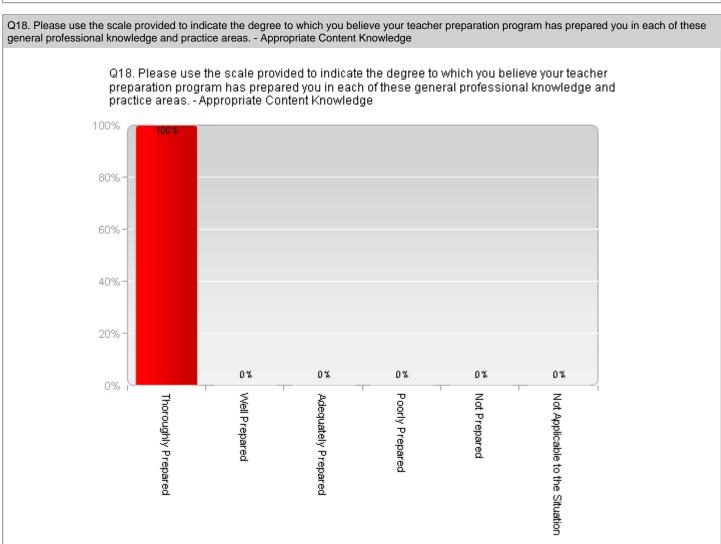


O7 How many years have	you been employed in a te	aching field?
Count	you been employed in a tel	Percent
2	E0.000/	
	50.00%	1-5
2	50.00%	6-10
0	0.00%	11-15
0	0.00%	16+
4	Respondents	
Q8. Job Satisfaction		
Count		Percent
4	100.00%	Satisfied
0	0.00%	Not Satisfied
4	Respondents	
	•	
Q9. Have you earned tenu	ire?	Percent
	75.000/	
3	75.00%	Yes
0	0.00%	No
1	25.00%	Not Yet Eligible
0	0.00%	N/A
4	Respondents	
Q10. Your Name		
Count		Percent
3	100.00%	
3	Respondents	
Q11. Your Street Address		
Count		Percent
	400,000/	reiteilt
3	100.00%	
3	Respondents	
Q12. State		
Count		Percent
3	100.00%	
3	Respondents	
O12 7in Code		
Q13. Zip Code		Paranet
Count		Percent
3	100.00%	
3	Respondents	
Q14. District Name		
Count		Percent
3	100.00%	
3	Respondents	
	•	

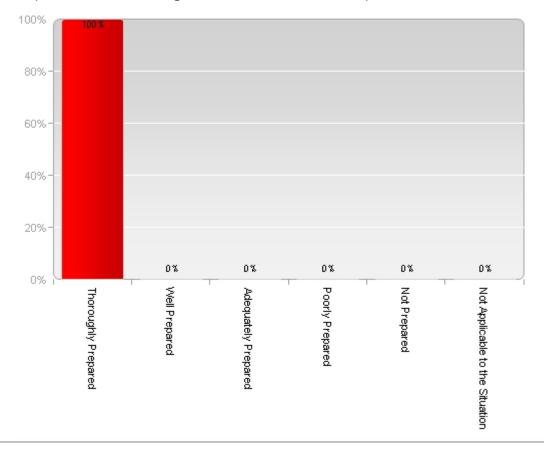
Q15. Building Name		
Count		Percent
3	100.00%	
3	Respondents	



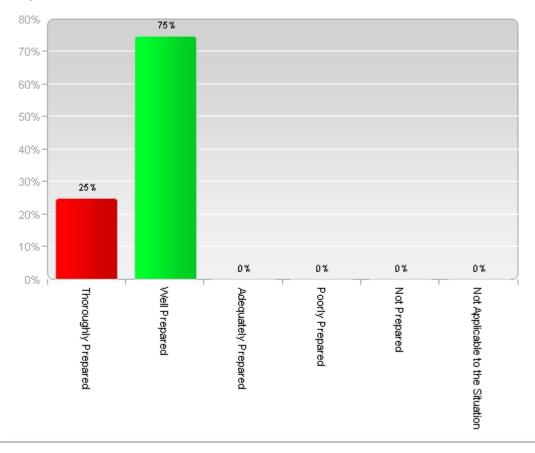




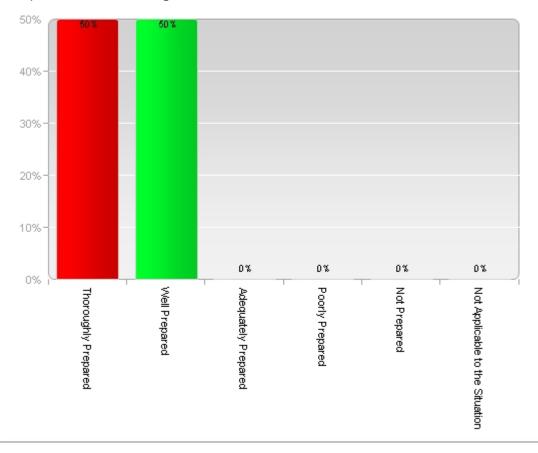
Q19. Please use the scale provided to indicate the degree to which you believe your teacher preparation program has prepared you in each of these general professional knowledge and practice areas. - Knowledge of Learners and Learner Development



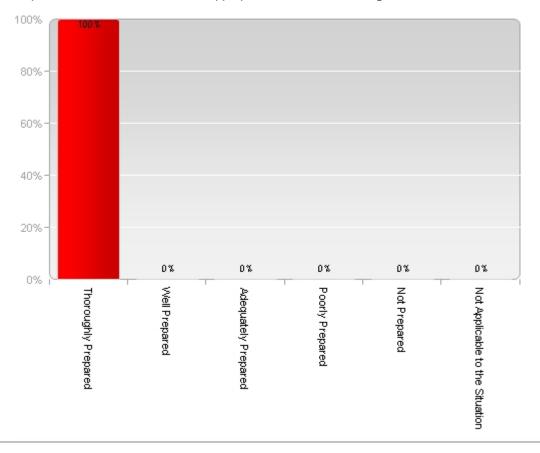
Q20. Please use the scale provided to indicate the degree to which you believe your teacher preparation program has prepared you in each of these general professional knowledge and practice areas. - Differentiated Instruction



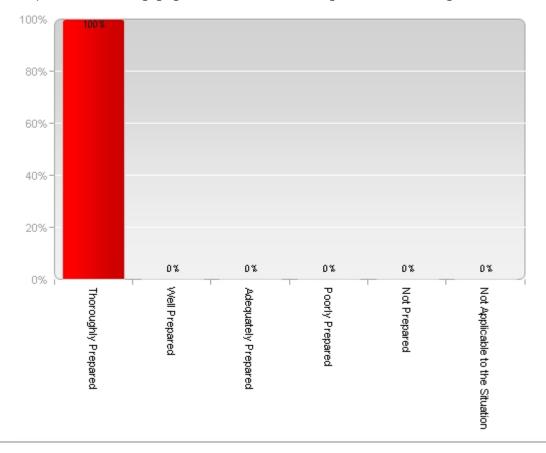
Q21. Please use the scale provided to indicate the degree to which you believe your teacher preparation program has prepared you in each of these general professional knowledge and practice areas. - Planning Based on State and National Standards



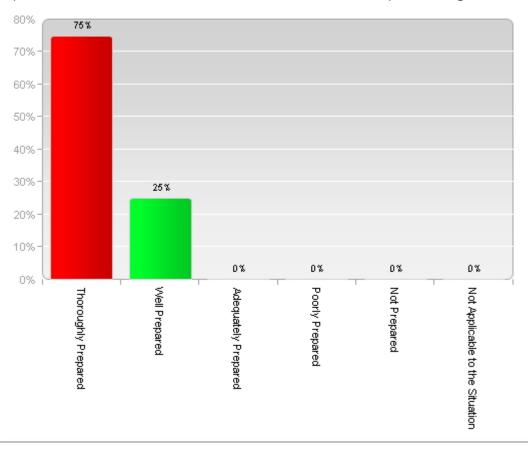
Q22. Please use the scale provided to indicate the degree to which you believe your teacher preparation program has prepared you in each of these general professional knowledge and practice areas. - Effective Use of Appropriate Instructional Strategies and Methods



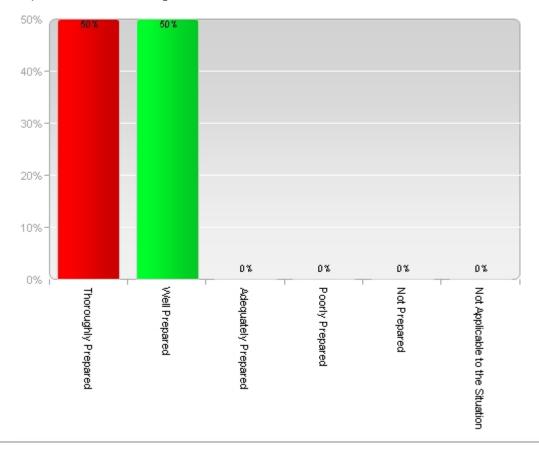
Q23. Please use the scale provided to indicate the degree to which you believe your teacher preparation program has prepared you in each of these general professional knowledge and practice areas. - Engaging Students in Critical Thinking and Problem Solving



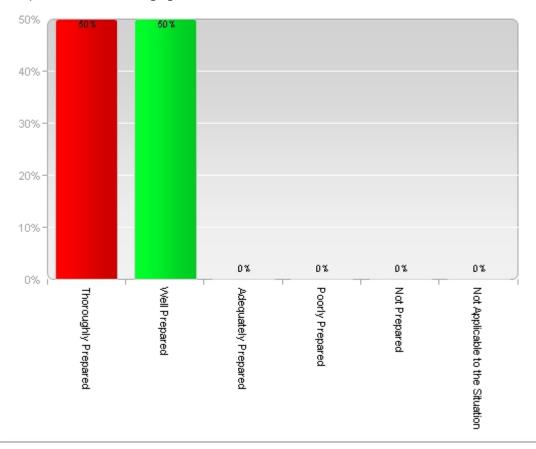
Q24. Please use the scale provided to indicate the degree to which you believe your teacher preparation program has prepared you in each of these general professional knowledge and practice areas. - Use of Formative and Summative Assessment to Impact Teaching and Learning



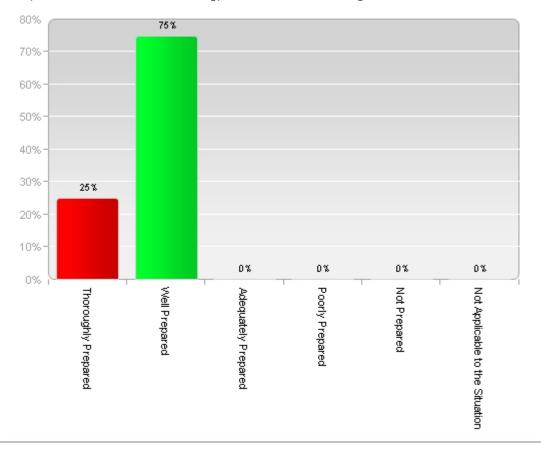
Q25. Please use the scale provided to indicate the degree to which you believe your teacher preparation program has prepared you in each of these general professional knowledge and practice areas. - Creating a Positive Classroom Environment



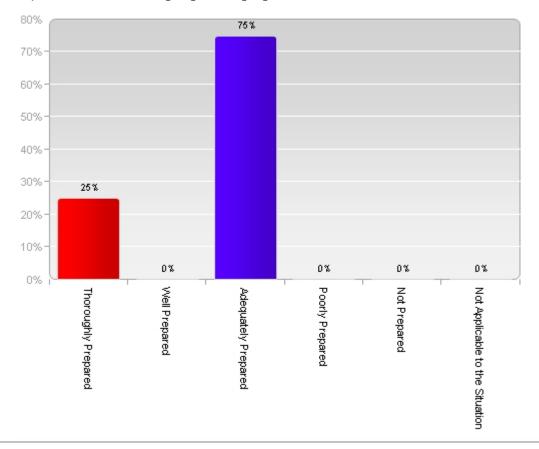
Q26. Please use the scale provided to indicate the degree to which you believe your teacher preparation program has prepared you in each of these general professional knowledge and practice areas. - Managing Classroom Behaviors



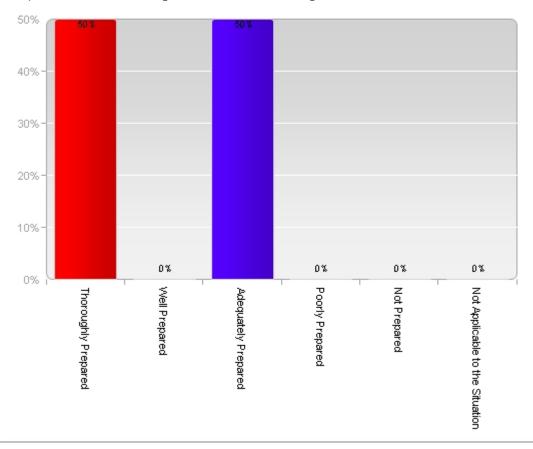
Q27. Please use the scale provided to indicate the degree to which you believe your teacher preparation program has prepared you in each of these general professional knowledge and practice areas. - Use of Technology to Aid in Student Learning



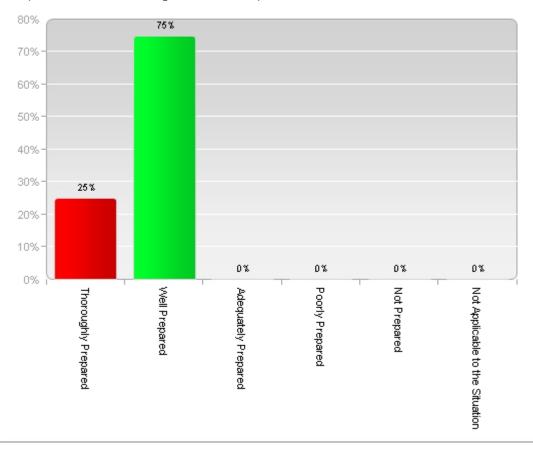
Q28. Please use the scale provided to indicate the degree to which you believe your teacher preparation program has prepared you in each of these general professional knowledge and practice areas. - Teaching English Language Learners



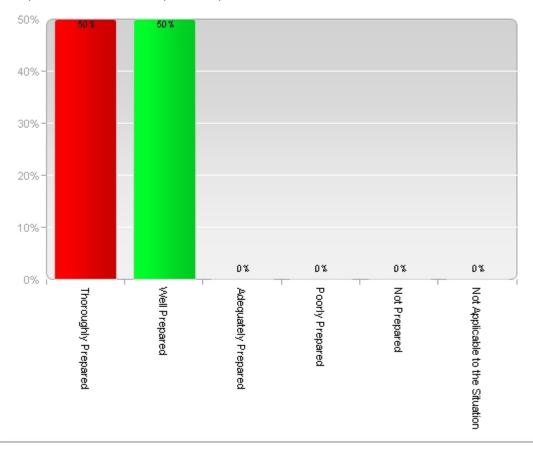
Q29. Please use the scale provided to indicate the degree to which you believe your teacher preparation program has prepared you in each of these general professional knowledge and practice areas. - Teaching Students of Diverse Backgrounds



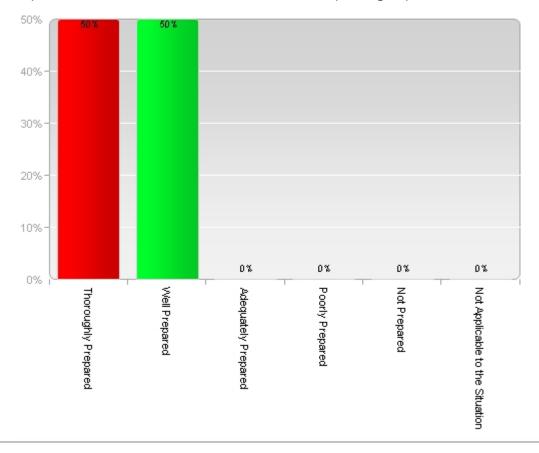
Q30. Please use the scale provided to indicate the degree to which you believe your teacher preparation program has prepared you in each of these general professional knowledge and practice areas. - Teaching Students with Special Needs



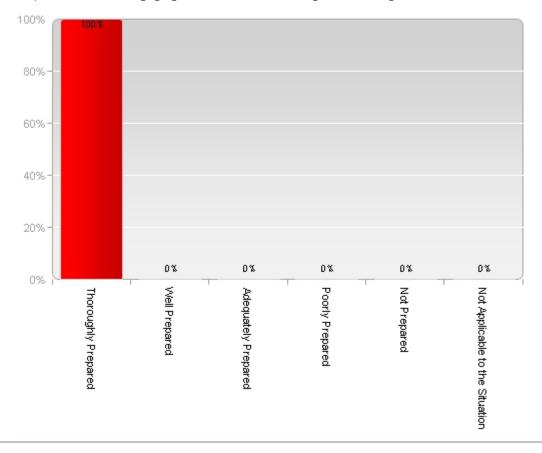
Q31. Please use the scale provided to indicate the degree to which you believe your teacher preparation program has prepared you in each of these general professional knowledge and practice areas. - Flexibility and Responsiveness to Student Needs



Q32. Please use the scale provided to indicate the degree to which you believe your teacher preparation program has prepared you in each of these general professional knowledge and practice areas. - Effective Communication with Students, Colleagues, and Families

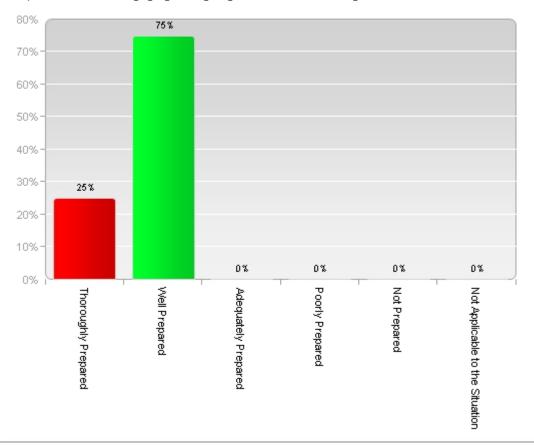


Q33. Please use the scale provided to indicate the degree to which you believe your teacher preparation program has prepared you in each of these general professional knowledge and practice areas. - Engaging in Reflection on Teaching and Learning



Q34. Please use the scale provided to indicate the degree to which you believe your teacher preparation program has prepared you in each of these general professional knowledge and practice areas. - Engaging in Ongoing Professional Learning

Q34. Please use the scale provided to indicate the degree to which you believe your teacher preparation program has prepared you in each of these general professional knowledge and practice areas. - Engaging in Ongoing Professional Learning



Q35. Program of Licensure	completed at CUP		
Count		Percent	
1	25.00%		Early Childhood (PreK-4)
0	0.00%		Early Childhood (PreK-4) / Special Education (PreK-8)
2	50.00%		Special Education (PK-12)
0	0.00%		Intervention Specialist (PreK-8 / 7-12 / Reading)
0	0.00%		Secondary - Math
0	0.00%		Secondary - Science
0	0.00%		Secondary - Social Studies
0	0.00%		Secondary - English
1	25.00%		Middle Level (grades 4-8)
0	0.00%		Reading Specialist
4	Respondents		

Q36. Please rate your satisfaction with the Early Childhood program on the preparing you to meet the following standards Knowing and understanding young children's characteristics and needs, from birth through age 8.			
Count	Percent		
1	100.00%	Thoroughly Prepared	
0	0.00%	Well Prepared	
0	0.00%	Adequately Prepared	
0	0.00%	Poorly Prepared	
0	0.00%	Not Prepared	
1 Resr	oondents		

Q37. Please rate your satisfaction with the Early Childhood program on the preparing you to meet the following standards Knowing and understanding the multiple influences on early development and learning			
Count		Percent	
1	100.00%		Thoroughly Prepared
0	0.00%		Well Prepared
0	0.00%		Adequately Prepared
0	0.00%		Poorly Prepared
0	0.00%		Not Prepared

Respondents

Q38. Please rate your satisfaction with the Early Childhood program on the preparing you to meet the following standards Using developmental knowledge to create healthy, respectful, supportive, and challenging learning environments for young children			
Count		Percent	
1	100.00%		Thoroughly Prepared
0	0.00%		Well Prepared
0	0.00%		Adequately Prepared
0	0.00%		Poorly Prepared
0	0.00%		Not Prepared
1	Respondents		

Q39. Please rate your satisfaction with the Early Childhood program on the preparing you to meet the following standards Knowing about and understanding diverse family and community characteristics			
Count		Percent	
1	100.00%		Thoroughly Prepared
0	0.00%		Well Prepared
0	0.00%		Adequately Prepared
0	0.00%		Poorly Prepared
0	0.00%		Not Prepared
1	Respondents		

Q40. Please rate your satisfaction with the Early Childhood program on the preparing you to meet the following standards. - Supporting and engaging families and communities through respectful, reciprocal relationships

Count		Percent	
1	100.00%		Thoroughly Prepared
0	0.00%		Well Prepared
0	0.00%		Adequately Prepared
0	0.00%		Poorly Prepared
0	0.00%		Not Prepared
1	Respondents		

Q41. Please rate your satisfaction with the Early Childhood program on the preparing you to meet the following standards. - Involving families and communities in young children's development and learning

Count		Percent	
1	100.00%		Thoroughly Prepared
0	0.00%		Well Prepared
0	0.00%		Adequately Prepared
0	0.00%		Poorly Prepared
0	0.00%		Not Prepared
1	Respondents		

Q42. Please rate your satisfaction with the Early Childhood program on the preparing you to meet the following standards. - Understanding the goals, benefits, and uses of assessment - including its use in development of appropriate goals, curriculum, and teaching strategies for young children

Count		Percent	
1	100.00%		Thoroughly Prepared
0	0.00%		Well Prepared
0	0.00%		Adequately Prepared
0	0.00%		Poorly Prepared
0	0.00%		Not Prepared
1	Respondents		

Q43. Please rate your satisfaction with the Early Childhood program on the preparing you to meet the following standards. - Knowing about and using observation, documentation, and other appropriate assessment tools and approaches, including the use of technology in documentation, assessment and data collection.

Count		Percent	
1	100.00%		Thoroughly Prepared
0	0.00%		Well Prepared
0	0.00%		Adequately Prepared
0	0.00%		Poorly Prepared
0	0.00%		Not Prepared
1	Respondents		

Q44. Please rate your satisfaction with the Early Childhood program on the preparing you to meet the following standards. - Understanding and practicing responsible assessment to promote positive outcomes for each child, including the use of assistive technology for children with disabilities.

Count		Percent	
1	100.00%		Thoroughly Prepared
0	0.00%		Well Prepared
0	0.00%		Adequately Prepared
0	0.00%		Poorly Prepared
0	0.00%		Not Prepared
1	Respondents		

Q45. Please rate your satisfaction with the Early Childhood program on the preparing you to meet the following standards. - Knowing about assessment partnerships with families and with professional colleagues to build effective learning environments

Count		Percent	
1	100.00%		Thoroughly Prepared
0	0.00%		Well Prepared
0	0.00%		Adequately Prepared
0	0.00%		Poorly Prepared
0	0.00%		Not Prepared
1	Respondents		

Q46. Please rate your satisfaction with the Early Childhood program on the preparing you to meet the following standards. - Understanding positive relationships and supportive interactions as the foundation of their work with young children

Count		Percent	
1	100.00%		Thoroughly Prepared
0	0.00%		Well Prepared
0	0.00%		Adequately Prepared
0	0.00%		Poorly Prepared
0	0.00%		Not Prepared
1	Respondents		

Q47. Please rate your satisfaction with the Early Childhood program on the preparing you to meet the following standards. - Knowing and understanding effective strategies and tools for early education, including appropriate uses of technology

	•		
Count		Percent	
1	100.00%		Thoroughly Prepared
0	0.00%		Well Prepared
0	0.00%		Adequately Prepared
0	0.00%		Poorly Prepared
0	0.00%		Not Prepared
1	Respondents		

Q48. Please rate your satisfaction with the Early Childhood program on the preparing you to meet the following standards. - Using a broad repertoire of developmentally appropriate teaching /learning approaches

Count		Percent	
1	100.00%		Thoroughly Prepared
0	0.00%		Well Prepared
0	0.00%		Adequately Prepared
0	0.00%		Poorly Prepared
0	0.00%		Not Prepared
1	Respondents		

Q49. Please rate your satisfaction with the Early Childhood program on the preparing you to meet the following standards. - Reflecting on own practice to promote positive outcomes for each child

Count		Percent	
1	100.00%		Thoroughly Prepared
0	0.00%		Well Prepared
0	0.00%		Adequately Prepared
0	0.00%		Poorly Prepared
0	0.00%		Not Prepared
1	Respondents		

Q50. Please rate your satisfaction with the Early Childhood program on the preparing you to meet the following standards. - Understanding content knowledge and resources in academic disciplines: language and literacy; the arts - music, creative movement, dance, drama, visual arts; mathematics; science, physical activity, physical education, health and safety; and social studies.

Count		Percent	
1	100.00%		Thoroughly Prepared
0	0.00%		Well Prepared
0	0.00%		Adequately Prepared
0	0.00%		Poorly Prepared
0	0.00%		Not Prepared
1	Respondents		

Q51. Please rate your satisfaction with the Early Childhood program on the preparing you to meet the following standards. - Knowing and using the central concepts, inquiry tools, and structures of content areas or academic disciplines

Count		Percent	
1	100.00%		Thoroughly Prepared
0	0.00%		Well Prepared
0	0.00%		Adequately Prepared
0	0.00%		Poorly Prepared
0	0.00%		Not Prepared
1	Respondents		

Q52. Please rate your satisfaction with the Early Childhood program on the preparing you to meet the following standards. - Using own knowledge, appropriate early learning standards, and other resources to design, implement, and evaluate developmentally meaningful and challenging curriculum for each child

Count		Percent	
1	100.00%		Thoroughly Prepared
0	0.00%		Well Prepared
0	0.00%		Adequately Prepared
0	0.00%		Poorly Prepared
0	0.00%		Not Prepared
1	Respondents		

Q53. Please rate your satisfaction with the Early Childhood program on the preparing you to meet the following standards. - Identifying and involving oneself with the early childhood field

Count		Percent	
1	100.00%		Thoroughly Prepared
0	0.00%		Well Prepared
0	0.00%		Adequately Prepared
0	0.00%		Poorly Prepared
0	0.00%		Not Prepared
1	Respondents		

Q54. Please rate your satisfaction with the Early Childhood program on the preparing you to meet the following standards. - Knowing about and upholding ethical standards and other early childhood professional guidelines

Count		Percent	
1	100.00%		Thoroughly Prepared
0	0.00%		Well Prepared
0	0.00%		Adequately Prepared
0	0.00%		Poorly Prepared
0	0.00%		Not Prepared
1	Respondents		

Q55. Please rate your satisfaction with the Early Childhood program on the preparing you to meet the following standards. - Engaging in continuous, collaborative learning to inform practice; using technology effectively with young children, with peers, and as a professional resource.

Count		Percent	
1	100.00%		Thoroughly Prepared
0	0.00%		Well Prepared
0	0.00%		Adequately Prepared
0	0.00%		Poorly Prepared
0	0.00%		Not Prepared
1	Respondents		

Q56. Please rate your satisfaction with the Early Childhood program on the preparing you to meet the following standards Integrating knowledgeable, reflective, and critical perspectives on early education			
Count		Percent	
1	100.00%		Thoroughly Prepared
0	0.00%		Well Prepared
0	0.00%		Adequately Prepared
0	0.00%		Poorly Prepared
0	0.00%		Not Prepared
1	Respondents		

Q57. Please rate your satisfaction with the Early Childhood program on the preparing you to meet the following standards. - Engaging in informed advocacy for young children and the early childhood profession

Count		Percent	
1	100.00%		Thoroughly Prepared
0	0.00%		Well Prepared
0	0.00%		Adequately Prepared
0	0.00%		Poorly Prepared
0	0.00%		Not Prepared
1	Respondents		

Q58. Please rate your satisfaction with the Early Childhood program on the preparing you to meet the following standards. - Opportunities to observe and practice in at least two of the three early childhood age groups (birth - age 3, 3-5, 5-8)

Count		Percent	
1	100.00%		Thoroughly Prepared
0	0.00%		Well Prepared
0	0.00%		Adequately Prepared
0	0.00%		Poorly Prepared
0	0.00%		Not Prepared
1	Respondents		

Q59. Please rate your satisfaction with the Early Childhood program on the preparing you to meet the following standards. - Opportunities to observe and practice in at least two of the four main types of early education settings (early school grades, child care centers, family and home-based child care settings, and Head Start or equivalent programs)

Count		Percent	
1	100.00%		Thoroughly Prepared
0	0.00%		Well Prepared
0	0.00%		Adequately Prepared
0	0.00%		Poorly Prepared
0	0.00%		Not Prepared
1	Respondents		

Q60. Please indicate how successfully your Special Education program prepared you in the following High Leverage Practices Collaborate with professionals to increase student success			
Count		Percent	
0	0.00%		Thoroughly Prepared
1	100.00%		Well Prepared
0	0.00%		Adequately Prepared
0	0.00%		Poorly Prepared
0	0.00%		Not Prepared
1	Respondents		

Q61. Please indicate how successfully your Special Education program prepared you in the following High Leverage Practices. - Organize and facilitate effective meetings with professionals and families.

Count		Percent	
0	0.00%		Thoroughly Prepared
1	100.00%		Well Prepared
0	0.00%		Adequately Prepared
0	0.00%		Poorly Prepared
0	0.00%		Not Prepared
1	Respondents		

Q62. Please indicate how successfully your Special Education program prepared you in the following High Leverage Practices. - Collaborate with families to support student learning and secure needed services

Count		Percent	
0	0.00%		Thoroughly Prepared
1	100.00%		Well Prepared
0	0.00%		Adequately Prepared
0	0.00%		Poorly Prepared
0	0.00%		Not Prepared
1	Respondents		

Q63. Please indicate how successfully your Special Education program prepared you in the following High Leverage Practices. - Use multiple sources of information to develop a comprehensive understanding of a student's strengths and needs

Count		Percent	
0	0.00%		Thoroughly Prepared
1	100.00%		Well Prepared
0	0.00%		Adequately Prepared
0	0.00%		Poorly Prepared
0	0.00%		Not Prepared
1	Respondents		

Q64. Please indicate how successfully your Special Education program prepared you in the following High Leverage Practices Interpret and communicate assessment information with stakeholders to collaboratively design and implement educational programs.			
Count	Percent		
0	0.00%	Thoroughly Prepared	
1	100.00%	Well Prepared	
0	0.00%	Adequately Prepared	

Poorly Prepared

Not Prepared

Q65. Please indicate how successfully your Special Education program prepared you in the following High Leverage Practices. - Use student assessment data, analyze instructional practices, and make necessary adjustments that improve student outcomes.

0.00%

0.00%

0

Respondents

Count		Percent	
0	0.00%		Thoroughly Prepared
1	100.00%		Well Prepared
0	0.00%		Adequately Prepared
0	0.00%		Poorly Prepared
0	0.00%		Not Prepared
1	Respondents		

Q66. Please indicate how successfully your Special Education program prepared you in the following High Leverage Practices. - Establish a consistent, organized, and respectful learning environment

Count		Percent	
0	0.00%		Thoroughly Prepared
1	100.00%		Well Prepared
0	0.00%		Adequately Prepared
0	0.00%		Poorly Prepared
0	0.00%		Not Prepared
1	Respondents		

Q67. Please indicate how successfully your Special Education program prepared you in the following High Leverage Practices. - Provide positive and constructive feedback to guide students' learning and behavior

Count		Percent	
0	0.00%		Thoroughly Prepared
1	100.00%		Well Prepared
0	0.00%		Adequately Prepared
0	0.00%		Poorly Prepared
0	0.00%		Not Prepared
1	Respondents		

Q68. Please indicate how successfully your Special Education program prepared you in the following High Leverage Practices Teach social behaviors				
Count		Percent		
0	0.00%		Thoroughly Prepared	
1	100.00%		Well Prepared	
0	0.00%		Adequately Prepared	
0	0.00%		Poorly Prepared	
0	0.00%		Not Prepared	
1	Respondents			

Q69. Please indicate how successfully your Special Education program prepared you in the following High Leverage Practices. - Conduct functional behavioral assessments to develop individual student behavior support plans

Count		Percent	
0	0.00%		Thoroughly Prepared
1	100.00%		Well Prepared
0	0.00%		Adequately Prepared
0	0.00%		Poorly Prepared
0	0.00%		Not Prepared
1	Respondents		

Q70. Please indicate how successfully your Special Education program prepared you in the following High Leverage Practices. - Identify and prioritize long- and short-term learning goals.

Count		Percent	
0	0.00%		Thoroughly Prepared
1	100.00%		Well Prepared
0	0.00%		Adequately Prepared
0	0.00%		Poorly Prepared
0	0.00%		Not Prepared
1	Respondents		

Q71. Please indicate how successfully your Special Education program prepared you in the following High Leverage Practices. - Systematically design instruction toward a specific learning goal

•			
Count		Percent	
0	0.00%		Thoroughly Prepared
1	100.00%		Well Prepared
0	0.00%		Adequately Prepared
0	0.00%		Poorly Prepared
0	0.00%		Not Prepared
1	Respondents		

Q72. Please indicate how successfully your Special Education program prepared you in the following High Leverage Practices Adapt curriculum tasks and materials for specific learning goals.				
Count		Percent		
0	0.00%		Thoroughly Prepared	
1	100.00%		Well Prepared	
0	0.00%		Adequately Prepared	
0	0.00%		Poorly Prepared	
0	0.00%		Not Prepared	

Q73. Please indicate how successfully your Special Education program prepared you in the following High Leverage Practices. - Teach cognitive and metacognitive strategies to support learning and independence.

Respondents

Count		Percent	
0	0.00%		Thoroughly Prepared
1	100.00%		Well Prepared
0	0.00%		Adequately Prepared
0	0.00%		Poorly Prepared
0	0.00%		Not Prepared
1	Respondents		

Q74. Please indicate how successfully your Special Education program prepared you in the following High Leverage Practices. - Provide scaffolded supports.

Count		Percent	
0	0.00%		Thoroughly Prepared
1	100.00%		Well Prepared
0	0.00%		Adequately Prepared
0	0.00%		Poorly Prepared
0	0.00%		Not Prepared
1	Respondents		

Q75. Please indicate how successfully your Special Education program prepared you in the following High Leverage Practices. - Use explicit instruction

Count		Percent	
0	0.00%		Thoroughly Prepared
1	100.00%		Well Prepared
0	0.00%		Adequately Prepared
0	0.00%		Poorly Prepared
0	0.00%		Not Prepared
1	Respondents		

Q76. Please indicate how successfully your Special Education program prepared you in the following High Leverage Practices. - Use flexible grouping

Count		Percent	
0	0.00%		Thoroughly Prepared
1	100.00%		Well Prepared
0	0.00%		Adequately Prepared
0	0.00%		Poorly Prepared
0	0.00%		Not Prepared
1	Respondents		

Q77. Please indicate how successfully your Special Education program prepared you in the following High Leverage Practices Use strategies to promote active student engagement				
Count		Percent		
0	0.00%		Thoroughly Prepared	
1	100.00%		Well Prepared	
0	0.00%		Adequately Prepared	
0	0.00%		Poorly Prepared	
0	0.00%		Not Prepared	
1	Respondents			

Q78. Please indicate how successfully your Special Education program prepared you in the following High Leverage Practices Use assistive and instructional technologies				
Count		Percent		
0	0.00%		Thoroughly Prepared	
1	100.00%		Well Prepared	
0	0.00%		Adequately Prepared	
0	0.00%		Poorly Prepared	
0	0.00%		Not Prepared	
1	Respondents			

Q79. Please indicate how successfully your Special Education program prepared you in the following High Leverage Practices Provide intensive instruction.				
Count		Percent		
0	0.00%		Thoroughly Prepared	
1	100.00%		Well Prepared	
0	0.00%		Adequately Prepared	
0	0.00%		Poorly Prepared	
0	0.00%		Not Prepared	
1	Respondents			

Q80. Please indicate how successfully your Special Education program prepared you in the following High Leverage Practices Teach students to maintain and generalize new learning across time and settings.				
Count		Percent		
0	0.00%		Thoroughly Prepared	
1	100.00%		Well Prepared	
0	0.00%		Adequately Prepared	
0	0.00%		Poorly Prepared	
0	0.00%		Not Prepared	
1	Respondents			

Q81. Please indicate how successfully your Special Education program prepared you in the following High Leverage Practices Provide positive and constructive feedback to guide students' learning and behavior.				
Count		Percent		
0	0.00%		Thoroughly Prepared	
1	100.00%		Well Prepared	
0	0.00%		Adequately Prepared	
0	0.00%		Poorly Prepared	
0	0.00%		Not Prepared	
1	Respondents			

Q82. Please indicate how successfully your Special Education program prepared you in the following High Leverage Practices Collaborate with professionals to increase student success				
Count		Percent		
0	0.00%		Thoroughly Prepared	
0	0.00%		Well Prepared	
0	0.00%		Adequately Prepared	
0	0.00%		Poorly Prepared	
0	0.00%		Not Prepared	
0	Respondents			

Q83. Please indicate how successfully your Special Education program prepared you in the following High Leverage Practices Organize and facilitate effective meetings with professionals and families.				
Count		Percent		
0	0.00%		Thoroughly Prepared	
0	0.00%		Well Prepared	
0	0.00%		Adequately Prepared	
0	0.00%		Poorly Prepared	
0	0.00%		Not Prepared	
0	Respondents			

Q84. Please indicate how successfully your Special Education program prepared you in the following High Leverage Practices Collaborate with families to support student learning and secure needed services				
Count		Percent		
0	0.00%		Thoroughly Prepared	
0	0.00%		Well Prepared	
0	0.00%		Adequately Prepared	
0	0.00%		Poorly Prepared	
0	0.00%		Not Prepared	
0	Respondents			

Q85. Please indicate how successfully your Special Education program prepared you in the following High Leverage Practices Use multiple sources of information to develop a comprehensive understanding of a student's strengths and needs				
Count		Percent		
0	0.00%		Thoroughly Prepared	
0	0.00%		Well Prepared	
0	0.00%		Adequately Prepared	
0	0.00%		Poorly Prepared	
0	0.00%		Not Prepared	
0	Respondents			
O86. Please indicate how successfully your Special Education program prepared you in the following High Leverage Practices Interpret and				

Q86. Please indicate how successfully your Special Education program prepared you in the following High Leverage Practices. - Interpret and communicate assessment information with stakeholders to collaboratively design and implement educational programs.

Count		Percent	
0	0.00%		Thoroughly Prepared
0	0.00%		Well Prepared
0	0.00%		Adequately Prepared
0	0.00%		Poorly Prepared
0	0.00%		Not Prepared
0	Respondents		

Q87. Please indicate how successfully your Special Education program prepared you in the following High Leverage Practices. - Use student assessment data, analyze instructional practices, and make necessary adjustments that improve student outcomes.

Count		Percent	
0	0.00%		Thoroughly Prepared
0	0.00%		Well Prepared
0	0.00%		Adequately Prepared
0	0.00%		Poorly Prepared
0	0.00%		Not Prepared
0	Respondents		

Q88. Please indicate how successfully your Special Education program prepared you in the following High Leverage Practices. - Establish a consistent, organized, and respectful learning environment

Count		Percent	
0	0.00%		Thoroughly Prepared
0	0.00%		Well Prepared
0	0.00%		Adequately Prepared
0	0.00%		Poorly Prepared
0	0.00%		Not Prepared
0	Respondents		

Q89. Please indicate how successfully your Special Education program prepared you in the following High Leverage Practices Provide positive and constructive feedback to guide students' learning and behavior				
Count		Percent		
0	0.00%		Thoroughly Prepared	
0	0.00%		Well Prepared	
0	0.00%		Adequately Prepared	
0	0.00%		Poorly Prepared	
0	0.00%		Not Prepared	
0	Respondents			

Q90. Please indicate how successfully your Special Education program prepared you in the following High Leverage Practices Teach social behaviors				
Count		Percent		
0	0.00%		Thoroughly Prepared	
0	0.00%		Well Prepared	
0	0.00%		Adequately Prepared	
0	0.00%		Poorly Prepared	
0	0.00%		Not Prepared	
0	Respondents			

Q91. Please indicate how successfully your Special Education program prepared you in the following High Leverage Practices Conduct functional behavioral assessments to develop individual student behavior support plans			
Count	Percent		
0	0.00%	Thoroughly Prepared	
0	0.00%	Well Prepared	

0	0.00%	Well Prepared
0	0.00%	Adequately Prepared
0	0.00%	Poorly Prepared
0	0.00%	Not Prepared
0	Respondents	

Q92. Please indicate how successfully your Special Education program prepared you in the following High Leverage Practices. - Identify and prioritize long- and short-term learning goals.

Count		Percent	
0	0.00%		Thoroughly Prepared
0	0.00%		Well Prepared
0	0.00%		Adequately Prepared
0	0.00%		Poorly Prepared
0	0.00%		Not Prepared
0	Respondents		

Q93. Please indicate how successfully your Special Education program prepared you in the following High Leverage Practices Systematically design instruction toward a specific learning goal			
Count		Percent	
0	0.00%		Thoroughly Prepared
0	0.00%		Well Prepared
0	0.00%		Adequately Prepared
0	0.00%		Poorly Prepared
0	0.00%		Not Prepared
0	Respondents		

Q94. Please indicate how successfully your Special Education program prepared you in the following High Leverage Practices. - Adapt curriculum tasks and materials for specific learning goals.

Count		Percent	
0	0.00%		Thoroughly Prepared
0	0.00%		Well Prepared
0	0.00%		Adequately Prepared
0	0.00%		Poorly Prepared
0	0.00%		Not Prepared
0	Respondents		

Q95. Please indicate how successfully your Special Education program prepared you in the following High Leverage Practices. - Teach cognitive and metacognitive strategies to support learning and independence.

Count		Percent	
0	0.00%		Thoroughly Prepared
0	0.00%		Well Prepared
0	0.00%		Adequately Prepared
0	0.00%		Poorly Prepared
0	0.00%		Not Prepared
0	Respondents		

Q96. Please indicate how successfully your Special Education program prepared you in the following High Leverage Practices. - Provide scaffolded supports.

• •			
Count		Percent	
0	0.00%		Thoroughly Prepared
0	0.00%		Well Prepared
0	0.00%		Adequately Prepared
0	0.00%		Poorly Prepared
0	0.00%		Not Prepared
0	Respondents		

Q97. Please indicate how instruction	successfully your Special Ec	lucation program prepared	you in the following High Leverage Practices Use explicit
Count		Percent	
0	0.00%		Thoroughly Prepared
0	0.00%		Well Prepared
0	0.00%		Adequately Prepared
0	0.00%		Poorly Prepared
0	0.00%		Not Prepared
0	Respondents		
Q98. Please indicate how	successfully your Special Ed	lucation program prepared	you in the following High Leverage Practices Use flexible grouping
Count		Percent	
0	0.00%		Thoroughly Prepared
0	0.00%		Well Prepared
0	0.00%		Adequately Prepared
0	0.00%		Poorly Prepared
0	0.00%		Not Prepared
0	Respondents		
		lucation program prepared	you in the following High Leverage Practices Use strategies to
promote active student en Count	gagement	Percent	
O	0.00%	reiceit	Thoroughly Prepared
0	0.00%		Well Prepared
0	0.00%		Adequately Prepared
0	0.00%		Poorly Prepared
	0.00%		
0	Respondents		Not Prepared
0	Respondents		
Q100. Please indicate how instructional technologies	v successfully your Special E	ducation program prepare	d you in the following High Leverage Practices Use assistive and
Count		Percent	
0	0.00%		Thoroughly Prepared
0	0.00%		Well Prepared
0	0.00%		Adequately Prepared
0	0.00%		Poorly Prepared
0	0.00%		Not Prepared
0	Respondents		
Q101. Please indicate how instruction.	v successfully your Special E	ducation program prepare	d you in the following High Leverage Practices Provide intensive
Count		Percent	
0	0.00%		Thoroughly Prepared
0	0.00%		Well Prepared
0	0.00%		Adequately Prepared

Poorly Prepared

Not Prepared

0.00%

0.00%

0

0

0 Respondents

Q102. Please indicate how successfully your Special Education program prepared you in the following High Leverage Practices Teach students to maintain and generalize new learning across time and settings.			
Count		Percent	
0	0.00%		Thoroughly Prepared
0	0.00%		Well Prepared
0	0.00%		Adequately Prepared
0	0.00%		Poorly Prepared
0	0.00%		Not Prepared
0	Respondents		

Q103. Please indicate how successfully your Special Education program prepared you in the following High Leverage Practices. - Provide positive and constructive feedback to guide students' learning and behavior.

Count		Percent	
0	0.00%		Thoroughly Prepared
0	0.00%		Well Prepared
0	0.00%		Adequately Prepared
0	0.00%		Poorly Prepared
0	0.00%		Not Prepared
0	Respondents		

Q104. Please rate your satisfaction with the Early Childhood program on the preparing you to meet the following standards. - Knowing and understanding young children's characteristics and needs, from birth through age 8.

Count		Percent	
0	0.00%		Thoroughly Prepared
0	0.00%		Well Prepared
0	0.00%		Adequately Prepared
0	0.00%		Poorly Prepared
0	0.00%		Not Prepared
0	Respondents		

Q105. Please rate your satisfaction with the Early Childhood program on the preparing you to meet the following standards. - Knowing and understanding the multiple influences on early development and learning

,		•	
Count		Percent	
0	0.00%		Thoroughly Prepared
0	0.00%		Well Prepared
0	0.00%		Adequately Prepared
0	0.00%		Poorly Prepared
0	0.00%		Not Prepared
0	Respondents		

Q106. Please rate your satisfaction with the Early Childhood program on the preparing you to meet the following standards Using developmental knowledge to create healthy, respectful, supportive, and challenging learning environments for young children			
Count		Percent	
0	0.00%		Thoroughly Prepared
0	0.00%		Well Prepared
0	0.00%		Adequately Prepared
0	0.00%		Poorly Prepared
0	0.00%		Not Prepared
0	Respondents		

Q107. Please rate your satisfaction with the Early Childhood program on the preparing you to meet the following standards. - Knowing about and understanding diverse family and community characteristics

Count		Percent	
0	0.00%		Thoroughly Prepared
0	0.00%		Well Prepared
0	0.00%		Adequately Prepared
0	0.00%		Poorly Prepared
0	0.00%		Not Prepared
0	Respondents		

Q108. Please rate your satisfaction with the Early Childhood program on the preparing you to meet the following standards. - Supporting and engaging families and communities through respectful, reciprocal relationships

Count		Percent	
0	0.00%		Thoroughly Prepared
0	0.00%		Well Prepared
0	0.00%		Adequately Prepared
0	0.00%		Poorly Prepared
0	0.00%		Not Prepared
0	Respondents		

Q109. Please rate your satisfaction with the Early Childhood program on the preparing you to meet the following standards. - Involving families and communities in young children's development and learning

	· ·	•	
Count		Percent	
0	0.00%		Thoroughly Prepared
0	0.00%		Well Prepared
0	0.00%		Adequately Prepared
0	0.00%		Poorly Prepared
0	0.00%		Not Prepared
0	Respondents		

Count		Percent	
0	0.00%		Thoroughly Prepared
0	0.00%		Well Prepared
0	0.00%		Adequately Prepared
0	0.00%		Poorly Prepared
0	0.00%		Not Prepared
0	Respondents		
	entation, and other appropria		ng you to meet the following standards Knowing about and roaches, including the use of technology in documentation,
Count		Percent	
0	0.00%		Thoroughly Prepared
0	0.00%		Well Prepared
0	0.00%		Adequately Prepared
0	0.00%		Poorly Prepared
0	0.00%		Not Prepared
0	Respondents		
practicing responsible asse	essment to promote positive	outcomes for each child, incl	uding the use of assistive technology for children with disabilities.
Count 0 0 0 0 0 0 0	0.00% 0.00% 0.00% 0.00% 0.00% Respondents	Percent	Thoroughly Prepared Well Prepared Adequately Prepared Poorly Prepared Not Prepared
0 0 0 0 0 0 0 0 0 0 0 0 Q113. Please rate your sat assessment partnerships v	0.00% 0.00% 0.00% 0.00% Respondents	Percent	Thoroughly Prepared Well Prepared Adequately Prepared Poorly Prepared Not Prepared ng you to meet the following standards Knowing about
0 0 0 0 0 0 0 0 0 0 0 Q113. Please rate your sat assessment partnerships v	0.00% 0.00% 0.00% 0.00% Respondents tisfaction with the Early Child with families and with profess	Percent	Thoroughly Prepared Well Prepared Adequately Prepared Poorly Prepared Not Prepared ing you to meet the following standards Knowing about ctive learning environments
0 0 0 0 0 0 0 0 0 0 0 0 Q113. Please rate your sat assessment partnerships v Count 0	0.00% 0.00% 0.00% 0.00% Respondents tisfaction with the Early Child with families and with profess 0.00%	Percent	Thoroughly Prepared Well Prepared Adequately Prepared Poorly Prepared Not Prepared ing you to meet the following standards Knowing about ctive learning environments Thoroughly Prepared
0 0 0 0 0 0 0 0 0 0 0 Q113. Please rate your sat assessment partnerships v Count 0 0	0.00% 0.00% 0.00% 0.00% Respondents tisfaction with the Early Child with families and with profess 0.00% 0.00%	Percent	Thoroughly Prepared Well Prepared Adequately Prepared Poorly Prepared Not Prepared Ing you to meet the following standards Knowing about ctive learning environments Thoroughly Prepared Well Prepared
0 0 0 0 0 0 0 0 0 0 0 0 Q113. Please rate your sat assessment partnerships v Count 0 0 0	0.00% 0.00% 0.00% 0.00% Respondents tisfaction with the Early Child with families and with profess 0.00% 0.00% 0.00%	Percent	Thoroughly Prepared Well Prepared Adequately Prepared Poorly Prepared Not Prepared In you to meet the following standards Knowing about ctive learning environments Thoroughly Prepared Well Prepared Adequately Prepared
Q113. Please rate your sat assessment partnerships v Count 0 0 0	0.00% 0.00% 0.00% 0.00% Respondents tisfaction with the Early Child with families and with profess 0.00% 0.00% 0.00% 0.00%	Percent	Thoroughly Prepared Well Prepared Adequately Prepared Poorly Prepared Not Prepared Ing you to meet the following standards Knowing about ctive learning environments Thoroughly Prepared Well Prepared Adequately Prepared Poorly Prepared
0 0 0 0 0 0 0 0 0 0 0 0 Calcal Please rate your sat assessment partnerships variations of the count of the co	0.00% 0.00% 0.00% 0.00% Respondents tisfaction with the Early Child with families and with profess 0.00% 0.00% 0.00%	Percent	Thoroughly Prepared Well Prepared Adequately Prepared Poorly Prepared Not Prepared In you to meet the following standards Knowing about ctive learning environments Thoroughly Prepared Well Prepared Adequately Prepared

Q110. Please rate your satisfaction with the Early Childhood program on the preparing you to meet the following standards. - Understanding the goals, benefits, and uses of assessment - including its use in development of appropriate goals, curriculum, and teaching strategies for young children

Q114. Please rate your satisfaction with the Early Childhood program on the preparing you to meet the following standards Understanding positive relationships and supportive interactions as the foundation of their work with young children			
Count		Percent	
0	0.00%		Thoroughly Prepared
0	0.00%		Well Prepared
0	0.00%		Adequately Prepared
0	0.00%		Poorly Prepared
0	0.00%		Not Prepared
0	Respondents		

Q115. Please rate your satisfaction with the Early Childhood program on the preparing you to meet the following standards Knowing and	
understanding effective strategies and tools for early education, including appropriate uses of technology	

Count		Percent	
0	0.00%		Thoroughly Prepared
0	0.00%		Well Prepared
0	0.00%		Adequately Prepared
0	0.00%		Poorly Prepared
0	0.00%		Not Prepared
0	Respondents		

Q116. Please rate your satisfaction with the Early Childhood program on the preparing you to meet the following standards. - Using a broad repertoire of developmentally appropriate teaching /learning approaches

Count		Percent	
0	0.00%		Thoroughly Prepared
0	0.00%		Well Prepared
0	0.00%		Adequately Prepared
0	0.00%		Poorly Prepared
0	0.00%		Not Prepared
0	Respondents		

Q117. Please rate your satisfaction with the Early Childhood program on the preparing you to meet the following standards. - Reflecting on own practice to promote positive outcomes for each child

Count		Percent	
0	0.00%		Thoroughly Prepared
0	0.00%		Well Prepared
0	0.00%		Adequately Prepared
0	0.00%		Poorly Prepared
0	0.00%		Not Prepared
0	Respondents		

Q118. Please rate your satisfaction with the Early Childhood program on the preparing you to meet the following standards Understanding content
knowledge and resources in academic disciplines: language and literacy; the arts - music, creative movement, dance, drama, visual arts;
mathematics; science, physical activity, physical education, health and safety; and social studies.

Count		Percent	
0	0.00%		Thoroughly Prepared
0	0.00%		Well Prepared
0	0.00%		Adequately Prepared
0	0.00%		Poorly Prepared
0	0.00%		Not Prepared
0	Respondents		

Q119. Please rate your satisfaction with the Early Childhood program on the preparing you to meet the following standards. - Knowing and using the central concepts, inquiry tools, and structures of content areas or academic disciplines

Count		Percent	
0	0.00%		Thoroughly Prepared
0	0.00%		Well Prepared
0	0.00%		Adequately Prepared
0	0.00%		Poorly Prepared
0	0.00%		Not Prepared
0	Respondents		

Q120. Please rate your satisfaction with the Early Childhood program on the preparing you to meet the following standards. - Using own knowledge, appropriate early learning standards, and other resources to design, implement, and evaluate developmentally meaningful and challenging curriculum for each child

Count		Percent	
0	0.00%		Thoroughly Prepared
0	0.00%		Well Prepared
0	0.00%		Adequately Prepared
0	0.00%		Poorly Prepared
0	0.00%		Not Prepared
0	Respondents		

Q121. Please rate your satisfaction with the Early Childhood program on the preparing you to meet the following standards. - Identifying and involving oneself with the early childhood field

Count		Percent	
0	0.00%		Thoroughly Prepared
0	0.00%		Well Prepared
0	0.00%		Adequately Prepared
0	0.00%		Poorly Prepared
0	0.00%		Not Prepared
0	Respondents		

Q122. Please rate your satisfaction with the Early Childhood program on the preparing you to meet the following standards Knowing about and upholding ethical standards and other early childhood professional guidelines				
Count		Percent		
0	0.00%		Thoroughly Prepared	
0	0.00%		Well Prepared	
0	0.00%		Adequately Prepared	
0	0.00%		Poorly Prepared	
0	0.00%		Not Prepared	
0	Respondents			
O402 Planes anto visua ant	listantian with the Fault Obile	ll d	ring you to most the following standards. Engaging in continuous	

Q123. Please rate your satisfaction with the Early Childhood program on the preparing you to meet the following standards. - Engaging in continuous, collaborative learning to inform practice; using technology effectively with young children, with peers, and as a professional resource.

Count		Percent	
0	0.00%		Thoroughly Prepared
0	0.00%		Well Prepared
0	0.00%		Adequately Prepared
0	0.00%		Poorly Prepared
0	0.00%		Not Prepared
0	Respondents		

Q124. Please rate your satisfaction with the Early Childhood program on the preparing you to meet the following standards. - Integrating knowledgeable, reflective, and critical perspectives on early education

Count		Percent	
0	0.00%		Thoroughly Prepared
0	0.00%		Well Prepared
0	0.00%		Adequately Prepared
0	0.00%		Poorly Prepared
0	0.00%		Not Prepared
0	Respondents		

Q125. Please rate your satisfaction with the Early Childhood program on the preparing you to meet the following standards. - Engaging in informed advocacy for young children and the early childhood profession

Count		Percent	
0	0.00%		Thoroughly Prepared
0	0.00%		Well Prepared
0	0.00%		Adequately Prepared
0	0.00%		Poorly Prepared
0	0.00%		Not Prepared
0	Respondents		

Q126. Please rate your satisfaction with the Early Childhood program on the preparing you to meet the following standards Opportunities to observ and practice in at least two of the three early childhood age groups (birth - age 3, 3-5, 5-8)			
Count		Percent	
0	0.00%		Thoroughly Prepared
0	0.00%		Well Prepared
0	0.00%		Adequately Prepared
0	0.00%		Poorly Prepared
0	0.00%		Not Prepared
0	Respondents		
Q127. Please rate your satisfaction with the Early Childhood program on the preparing you to meet the following standards Opportunities to observe and practice in at least two of the four main types of early education settings (early school grades, child care centers, family and home-based child care settings, and Head Start or equivalent programs)			

Count		Percent	
0	0.00%		Thoroughly Prepared
0	0.00%		Well Prepared
0	0.00%		Adequately Prepared
0	0.00%		Poorly Prepared
0	0.00%		Not Prepared
0	Respondents		

Q128. Please indicate how successfully your Social Studies program prepared you in the following NCSS standards. - Demonstrate knowledge of social studies disciplines. Candidates are knowledgeable of disciplinary concepts, facts, and tools; structures of inquiry; and forms of representation

Count		Percent	
0	0.00%		Thoroughly Prepared
0	0.00%		Well Prepared
0	0.00%		Adequately Prepared
0	0.00%		Poorly Prepared
0	0.00%		Not Prepared
0	Respondents		

Q129. Please indicate how successfully your Social Studies program prepared you in the following NCSS standards. - Plan learning sequences that leverage social studies knowledge and literacies, technology, and theory and research to support the civic competence of learners.

Count		Percent	
0	0.00%		Thoroughly Prepared
0	0.00%		Well Prepared
0	0.00%		Adequately Prepared
0	0.00%		Poorly Prepared
0	0.00%		Not Prepared
0	Respondents		

instruction and authentic a Count	ssessments, informed by da	ta literacy and learner self-as	ssessment, that promote civic competence.
0	0.00%		Thoroughly Prepared
0	0.00%		Well Prepared
0	0.00%		Adequately Prepared
0	0.00%		Poorly Prepared
0	0.00%		Not Prepared
0	Respondents		
Q131. Please indicate how successfully your Social Studies program prepared you in the following NCSS standards Use knowledge of learners to blan and implement relevant and responsive pedagogy, create collaborative and interdisciplinary learning environments, and prepare learners to be informed advocates for an inclusive and equitable society.			
0		5 .	

nformed advocates for an inclusive and equitable society.			
Count	Percent		
0	0.00%	Thoroughly Prepared	
0	0.00%	Well Prepared	
0	0.00%	Adequately Prepared	
0	0.00%	Poorly Prepared	
0	0.00%	Not Prepared	

Q132. Please indicate how successfully your Social Studies program prepared you in the following NCSS standards. - Reflect and expand upon their social studies knowledge, inquiry skills, and civic dispositions to advance social justice and promote human rights through informed action in schools and/or communities

0

Respondents

Count		Percent	
0	0.00%		Thoroughly Prepared
0	0.00%		Well Prepared
0	0.00%		Adequately Prepared
0	0.00%		Poorly Prepared
0	0.00%		Not Prepared
0	Respondents		

Q133. Please indicate how successfully your Social Studies program prepared you in the following NCSS standards. - Plan learning sequences that use technology to foster civic competence

Count		Percent	
0	0.00%		Thoroughly Prepared
0	0.00%		Well Prepared
0	0.00%		Adequately Prepared
0	0.00%		Poorly Prepared
0	0.00%		Not Prepared
0	Respondents		

			ards, and theory and research
Count		Percent	
0	0.00%		Thoroughly Prepared
0	0.00%		Well Prepared
0	0.00%		Adequately Prepared
0	0.00%		Poorly Prepared
0	0.00%		Not Prepared
0	Respondents		
			in the following NCSS standards Use theory and research to disciplinary knowledge, inquiry, and forms of representation for civic
Count		Percent	
0	0.00%		Thoroughly Prepared
0	0.00%		Well Prepared
0	0.00%		Adequately Prepared
0	0.00%		Poorly Prepared
0	0.00%		Not Prepared
0	Respondents		
	instructional decision-making		in the following NCSS standards Exhibit data literacy by using hing outcomes related to disciplinary knowledge, inquiry, and forms
	ompetence.		
Count		Percent	
Count 0	0.00%	Percent	Thoroughly Prepared
Count	0.00% 0.00%	Percent	
Count 0	0.00%	Percent	Thoroughly Prepared
Count 0 0	0.00% 0.00%	Percent	Thoroughly Prepared Well Prepared
Count 0 0	0.00% 0.00% 0.00%	Percent	Thoroughly Prepared Well Prepared Adequately Prepared
Count 0 0 0 0	0.00% 0.00% 0.00% 0.00%	Percent	Thoroughly Prepared Well Prepared Adequately Prepared Poorly Prepared
Count 0 0 0 0 0 0 0 0 0 0 0	0.00% 0.00% 0.00% 0.00% 0.00% Respondents	udies program prepared you	Thoroughly Prepared Well Prepared Adequately Prepared Poorly Prepared
Count 0 0 0 0 0 0 0 0 0 0 0 0 0 0 0 0 0 0	0.00% 0.00% 0.00% 0.00% 0.00% Respondents	udies program prepared you	Thoroughly Prepared Well Prepared Adequately Prepared Poorly Prepared Not Prepared in the following NCSS standards Engage learners in
Count 0 0 0 0 0 0 0 0 0 0 0 0 0	0.00% 0.00% 0.00% 0.00% 0.00% Respondents	udies program prepared you earning outcomes related to co	Thoroughly Prepared Well Prepared Adequately Prepared Poorly Prepared Not Prepared in the following NCSS standards Engage learners in
Count 0 0 0 0 0 0 0 0 0 0 Calcal Please indicate how self-assessment practices competence. Count	0.00% 0.00% 0.00% 0.00% 0.00% Respondents v successfully your Social Strat support individualized le	udies program prepared you earning outcomes related to co	Thoroughly Prepared Well Prepared Adequately Prepared Poorly Prepared Not Prepared in the following NCSS standards Engage learners in disciplinary knowledge, inquiry, and forms of representation for civic
Count 0 0 0 0 0 0 0 0 0 0 0 0 Calcate how self-assessment practices competence. Count 0	0.00% 0.00% 0.00% 0.00% Respondents v successfully your Social Strat support individualized le	udies program prepared you earning outcomes related to co	Thoroughly Prepared Well Prepared Adequately Prepared Poorly Prepared Not Prepared in the following NCSS standards Engage learners in disciplinary knowledge, inquiry, and forms of representation for civic Thoroughly Prepared
Count 0 0 0 0 0 0 0 0 0 0 Count Count Count 0 0	0.00% 0.00% 0.00% 0.00% Respondents v successfully your Social Stathat support individualized letters 0.00% 0.00%	udies program prepared you earning outcomes related to co	Thoroughly Prepared Well Prepared Adequately Prepared Poorly Prepared Not Prepared in the following NCSS standards Engage learners in disciplinary knowledge, inquiry, and forms of representation for civic Thoroughly Prepared Well Prepared
Count 0 0 0 0 0 0 0 0 0 0 Calcal Please indicate how self-assessment practices competence. Count 0 0 0	0.00% 0.00% 0.00% 0.00% 0.00% Respondents v successfully your Social Strata support individualized letter that support individualized letter 0.00% 0.00% 0.00%	udies program prepared you earning outcomes related to co	Thoroughly Prepared Well Prepared Adequately Prepared Poorly Prepared Not Prepared in the following NCSS standards Engage learners in disciplinary knowledge, inquiry, and forms of representation for civic Thoroughly Prepared Well Prepared Adequately Prepared
Count 0 0 0 0 0 0 0 0 0 0 Calcal Please indicate how self-assessment practices competence. Count 0 0 0 0 0 0 0 0	0.00% 0.00% 0.00% 0.00% 0.00% Respondents v successfully your Social Strathat support individualized left 0.00% 0.00% 0.00% 0.00%	udies program prepared you earning outcomes related to co	Thoroughly Prepared Well Prepared Adequately Prepared Poorly Prepared Not Prepared in the following NCSS standards Engage learners in disciplinary knowledge, inquiry, and forms of representation for civic Thoroughly Prepared Well Prepared Adequately Prepared Poorly Prepared

Q134. Please indicate how successfully your Social Studies program prepared you in the following NCSS standards. - Plan learning sequences that

Q138. Please indicate how successfully your Social Studies program prepared you in the following NCSS standards Engage learners in ethical
reasoning to deliberate social, political, and economic issues, communicate conclusions, and take informed action toward achieving a more inclusive
and equitable society.

Count		Percent	
0	0.00%		Thoroughly Prepared
0	0.00%		Well Prepared
0	0.00%		Adequately Prepared
0	0.00%		Poorly Prepared
0	0.00%		Not Prepared
0	Respondents		

Q139. Please indicate how successfully your Social Studies program prepared you in the following NCSS standards. - Take informed action in schools and/or communities and serve as advocates for learners, the teaching profession, and/or social studies.

Count		Percent	
0	0.00%		Thoroughly Prepared
0	0.00%		Well Prepared
0	0.00%		Adequately Prepared
0	0.00%		Poorly Prepared
0	0.00%		Not Prepared
0	Respondents		

Q140. Please indicate how successfully your Mathematics program prepared you in the following NCTM standards. - Demonstrate and apply knowledge of major mathematics concepts, algorithms, procedures, applications in varied contexts, and connections within and among mathematical domains

Count		Percent	
0	0.00%		Thoroughly Prepared
0	0.00%		Well Prepared
0	0.00%		Adequately Prepared
0	0.00%		Poorly Prepared
0	0.00%		Not Prepared
0	Respondents		

Q141. Please indicate how successfully your Mathematics program prepared you in the following NCTM standards. - Use problem solving to develop conceptual understanding, make sense of a wide variety of problems and persevere in solving them, apply and adapt a variety of strategies in solving problems confronted within the field of mathematics and other contexts, and formulate and test conjectures in order to frame generalizations

Count		Percent	
0	0.00%		Thoroughly Prepared
0	0.00%		Well Prepared
0	0.00%		Adequately Prepared
0	0.00%		Poorly Prepared
0	0.00%		Not Prepared
0 1	Respondents		

Q142. Please indicate how successfully your Mathematics program prepared you in the following NCTM standards Reason abstractly, reflectively,
and quantitatively with attention to units, constructing viable arguments and proofs, and critiquing the reasoning of others; represent and model
generalizations using mathematics;

Count		Percent	
0	0.00%		Thoroughly Prepared
0	0.00%		Well Prepared
0	0.00%		Adequately Prepared
0	0.00%		Poorly Prepared
0	0.00%		Not Prepared
0	Respondents		

Q143. Please indicate how successfully your Mathematics program prepared you in the following NCTM standards. - Formulate, represent, analyze, and interpret mathematical models derived from real-world contexts or mathematical problems.

Count		Percent	
0	0.00%		Thoroughly Prepared
0	0.00%		Well Prepared
0	0.00%		Adequately Prepared
0	0.00%		Poorly Prepared
0	0.00%		Not Prepared
0	Respondents		

Q144. Please indicate how successfully your Mathematics program prepared you in the following NCTM standards. - Organize mathematical thinking and use the language of mathematics to express ideas precisely, both orally and in writing to multiple audiences

Count		Percent	
0	0.00%		Thoroughly Prepared
0	0.00%		Well Prepared
0	0.00%		Adequately Prepared
0	0.00%		Poorly Prepared
0	0.00%		Not Prepared
0	Respondents		

Q145. Please indicate how successfully your Mathematics program prepared you in the following NCTM standards. - Demonstrate the interconnectedness of mathematical ideas and how they build on one another and recognize and apply mathematical connections among mathematical ideas and across various content areas and real-world contexts

Count	Percent	
0	0.00%	Thoroughly Prepared
0	0.00%	Well Prepared
0	0.00%	Adequately Prepared
0	0.00%	Poorly Prepared
0	0.00%	Not Prepared
0 Re	espondents	

Q146. Please indicate how successfully your Mathematics program prepared you in the following NCTM standards Model how the development of
mathematical understanding within and among mathematical domains intersects with the mathematical practices of problem solving, reasoning,
communicating, connecting, and representing.

Count		Percent	
0	0.00%		Thoroughly Prepared
0	0.00%		Well Prepared
0	0.00%		Adequately Prepared
0	0.00%		Poorly Prepared
0	0.00%		Not Prepared
0	Respondents		

Q147. Please indicate how successfully your Mathematics program prepared you in the following NCTM standards. - Apply knowledge of curriculum standards for secondary mathematics and their relationship to student learning within and across mathematical domains.

Count		Percent	
0	0.00%		Thoroughly Prepared
0	0.00%		Well Prepared
0	0.00%		Adequately Prepared
0	0.00%		Poorly Prepared
0	0.00%		Not Prepared
0	Respondents		

Q148. Please indicate how successfully your Mathematics program prepared you in the following NCTM standards. - Analyze and consider research in planning for and leading students in rich mathematical learning experiences.

Count		Percent	
0	0.00%		Thoroughly Prepared
0	0.00%		Well Prepared
0	0.00%		Adequately Prepared
0	0.00%		Poorly Prepared
0	0.00%		Not Prepared
0	Respondents		

Q149. Please indicate how successfully your Mathematics program prepared you in the following NCTM standards. - Plan lessons and units that incorporate a variety of strategies, differentiated instruction for diverse populations, and mathematics-specific and instructional technologies in building all students' conceptual understanding and procedural proficiency

Count		Percent	
0	0.00%		Thoroughly Prepared
0	0.00%		Well Prepared
0	0.00%		Adequately Prepared
0	0.00%		Poorly Prepared
0	0.00%		Not Prepared
0	Respondents		

0150 Plagas indicate hou	y augasaafully your Mathama	tion program propaga	d you in the following NCTM standards. Provide students with
			d you in the following NCTM standards Provide students with long mathematics, other content areas, everyday life, and the workplace
Count		Percent	
0	0.00%		Thoroughly Prepared
0	0.00%		Well Prepared
0	0.00%		Adequately Prepared
0	0.00%		Poorly Prepared
0	0.00%		Not Prepared
0	Respondents		
Count		Percent	
student engagement and o		ecting high quality tasl	d you in the following NCTM standards Implement techniques related to ks, guiding mathematical discussions, identifying key mathematical ideas, of questioning strategies.
Count		Percent	
0	0.00%		Thoroughly Prepared
0	0.00%		Well Prepared
0	0.00%		Adequately Prepared
0	0.00%		Poorly Prepared
0	0.00%		Not Prepared
0	Respondents		
			d you in the following NCTM standards Plan, select, implement, on by reflecting on mathematical proficiencies essential for all students.
Count		Percent	
0	0.00%		Thoroughly Prepared
0	0.00%		Well Prepared
0	0.00%		Adequately Prepared
0	0.00%		Poorly Prepared

Q153. Please indicate how successfully your Mathematics program prepared you in the following NCTM standards. - Monitor students' progress, make instructional decisions, and measure students' mathematical understanding and ability using formative and summative assessments.

Percent

Not Prepared

Thoroughly Prepared

Adequately Prepared

Well Prepared

Poorly Prepared

Not Prepared

0.00%

0.00%

0.00%

0.00%

0.00%

0.00%

0

Count

0

0

0

0

Respondents

Respondents

	Q154. Please indicate how successfully your Mathematics program prepared you in the following NCTM standards Exhibit knowledge of adolescent learning, development, and behavior and demonstrate a positive disposition toward mathematical processes and learning.				
Count		Percent			
0	0.00%		Thoroughly Prepared		
0	0.00%		Well Prepared		
0	0.00%		Adequately Prepared		
0	0.00%		Poorly Prepared		
0	0.00%		Not Prepared		
0	Respondents				
appropriate, sequential, an		rtunities grounded in m	you in the following NCTM standards Plan and create developmentally nathematics education research in which students are actively engaged in		
Count		Percent			
0	0.00%		Thoroughly Prepared		
0	0.00%		Well Prepared		
0	0.00%		Adequately Prepared		
0	0.00%		Poorly Prepared		
0	0.00%		Not Prepared		
0	Respondents				
	the cultural and language div		you in the following NCTM standards Incorporate knowledge of a classrooms and include culturally relevant perspectives as a means to		
0	0.00%		Thoroughly Prepared		
0	0.00%		Well Prepared		
0	0.00%		Adequately Prepared		
0	0.00%		Poorly Prepared		
0	0.00%		Not Prepared		
0	Respondents				
Q157. Please indicate how ethical treatment of and high	Q157. Please indicate how successfully your Mathematics program prepared you in the following NCTM standards Demonstrate equitable and ethical treatment of and high expectations for all students				
Count		Percent			
0	0.00%		Thoroughly Prepared		
0	0.00%		Well Prepared		
0	0.00%		Adequately Prepared		
0	0.00%		Poorly Prepared		
0	0.00%		Not Prepared		
0	Respondents				

	select and use instructional tools, and mathematics-spe		ves and physical models, drawings, virtual environments,
Count		Percent	
0	0.00%		Thoroughly Prepared
0	0.00%		Well Prepared
0	0.00%		Adequately Prepared
0	0.00%		Poorly Prepared
0	0.00%		Not Prepared
0	Respondents		
			ou in the following NCTM standards Engage students in uire active engagement and include mathematics-specific technology in
Count		Percent	
0	0.00%		Thoroughly Prepared
0	0.00%		Well Prepared
0	0.00%		Adequately Prepared
0	0.00%		Poorly Prepared
0	0.00%		Not Prepared
0	Respondents		
	ative, and summative assess		ou in the following NCTM standards Collect, organize, analyze, and ermine the extent to which students' mathematical proficiencies have
Count		Percent	
0	0.00%		Thoroughly Prepared
0	0.00%		Well Prepared
0	0.00%		Adequately Prepared
0	0.00%		Poorly Prepared
0	0.00%		Not Prepared
0	Respondents		
Q161. Please indicate how professional growth by par	successfully your Mathema ticipating in professional dev	tics program prepared you	ou in the following NCTM standards Take an active role in their nat directly relate to the learning and teaching of mathematics
Count		Percent	
0	0.00%		Thoroughly Prepared
0	0.00%		Well Prepared
0	0.00%		Adequately Prepared
0	0.00%		Poorly Prepared
0	0.00%		Not Prepared
0	Respondents		

Q158. Please indicate how successfully your Mathematics program prepared you in the following NCTM standards. - Apply mathematical content and

Q162. Please indicate how successfully your Mathematics program prepared you in the following NCTM standards Engage in continuous and
collaborative learning that draws upon research in mathematics education to inform practice; enhance learning opportunities for all students'
mathematical knowledge development; involve colleagues, other school professionals, families, and various stakeholders; and advance their
development as a reflective practitioner.

Count		Percent	
0	0.00%		Thoroughly Prepared
0	0.00%		Well Prepared
0	0.00%		Adequately Prepared
0	0.00%		Poorly Prepared
0	0.00%		Not Prepared
0	Respondents		

Q163. Please indicate how successfully your Mathematics program prepared you in the following NCTM standards. - Utilize resources from professional mathematics education organizations such as print, digital, and virtual resources/collections.

Count		Percent	
0	0.00%		Thoroughly Prepared
0	0.00%		Well Prepared
0	0.00%		Adequately Prepared
0	0.00%		Poorly Prepared
0	0.00%		Not Prepared
0	Respondents		

Q164. Please indicate how well your English program prepared you in the following NCTE standards. - Candidates are knowledgeable about texts-print and non-print texts, media texts, classic texts and contemporary texts, including young adult-that represent a range of world literatures, historical traditions, genres, and the experiences of different genders, ethnicities, and social classes; they are able to use literary theories to interpret and critique a range of texts.

Count		Percent	
0	0.00%		Thoroughly Prepared
0	0.00%		Well Prepared
0	0.00%		Adequately Prepared
0	0.00%		Poorly Prepared
0	0.00%		Not Prepared
0	Respondents		

Q165. Please indicate how well your English program prepared you in the following NCTE standards. - Candidates are knowledgeable about how adolescents read texts and make meaning through interaction with media environments

Count		Percent	
0	0.00%		Thoroughly Prepared
0	0.00%		Well Prepared
0	0.00%		Adequately Prepared
0	0.00%		Poorly Prepared
0	0.00%		Not Prepared
0	Respondents		

Q166. Please indicate how well your English program prepared you in the following NCTE standards. - Candidates can compose a range of formal and informal texts taking into consideration the interrelationships among form, audience, context, and purpose; candidates understand that writing is a recursive process; candidates can use contemporary technologies and/or digital media to compose multimodal discourse.

Count		Percent	
0	0.00%		Thoroughly Prepared
0	0.00%		Well Prepared
0	0.00%		Adequately Prepared
0	0.00%		Poorly Prepared
0	0.00%		Not Prepared
0	Respondents		

Q167. Please indicate how well your English program prepared you in the following NCTE standards. - Candidates know the conventions of English language as they relate to various rhetorical situations (grammar, usage, and mechanics); they understand the concept of dialect and are familiar with relevant grammar systems (e.g., descriptive and prescriptive); they understand principles of language acquisition; they recognize the influence of English language history on ELA content; and they understand the impact of language on society

Count		Percent	
0	0.00%		Thoroughly Prepared
0	0.00%		Well Prepared
0	0.00%		Adequately Prepared
0	0.00%		Poorly Prepared
0	0.00%		Not Prepared
0	Respondents		

Q168. Please indicate how well your English program prepared you in the following NCTE standards. - Candidates are knowledgeable about how adolescents compose texts and make meaning through interaction with media environments.

Count		Percent	
0	0.00%		Thoroughly Prepared
0	0.00%		Well Prepared
0	0.00%		Adequately Prepared
0	0.00%		Poorly Prepared
0	0.00%		Not Prepared
0	Respondents		

Q169. Please indicate how well your English program prepared you in the following NCTE standards. - Candidates use their knowledge of theory, research, and practice in English Language Arts to plan standardsbased, coherent and relevant learning experiences utilizing a range of different texts-across genres, periods, forms, authors, cultures, and various forms of media-and instructional strategies that are motivating and accessible to all students, including English language learners, students with special needs, students from diverse language and learning backgrounds, those designated as high achieving, and those at risk of failure.

Count		Percent	
0	0.00%		Thoroughly Prepared
0	0.00%		Well Prepared
0	0.00%		Adequately Prepared
0	0.00%		Poorly Prepared
0	0.00%		Not Prepared
0	Respondents		

Q170. Please indicate how well your English program prepared you in the following NCTE standards Candidates design a range of authentic
assessments (e.g., formal and informal, formative and summative) of reading and literature that demonstrate an understanding of how learners
develop and that address interpretive, critical, and evaluative abilities in reading, writing, speaking, listening, viewing, and presenting.

Count		Percent	
0	0.00%		Thoroughly Prepared
0	0.00%		Well Prepared
0	0.00%		Adequately Prepared
0	0.00%		Poorly Prepared
0	0.00%		Not Prepared
0	Respondents		

Q171. Please indicate how well your English program prepared you in the following NCTE standards. - Candidates plan standards-based, coherent and relevant learning experiences in reading that reflect knowledge of current theory and research about the teaching and learning of reading and that utilize individual and collaborative approaches and a variety of reading strategies.

Count		Percent	
0	0.00%		Thoroughly Prepared
0	0.00%		Well Prepared
0	0.00%		Adequately Prepared
0	0.00%		Poorly Prepared
0	0.00%		Not Prepared
0	Respondents		

Q172. Please indicate how well your English program prepared you in the following NCTE standards. - Candidates design or knowledgeably select appropriate reading assessments that inform instruction by providing data about student interests, reading proficiencies, and reading processes.

Count		Percent	
0	0.00%		Thoroughly Prepared
0	0.00%		Well Prepared
0	0.00%		Adequately Prepared
0	0.00%		Poorly Prepared
0	0.00%		Not Prepared
0	Respondents		

Q173. Please indicate how well your English program prepared you in the following NCTE standards. - Candidates plan instruction that incorporates knowledge of language-structure, history, and conventions-to facilitate students' comprehension and interpretation of print and non-print texts.

Count		Percent	
0	0.00%		Thoroughly Prepared
0	0.00%		Well Prepared
0	0.00%		Adequately Prepared
0	0.00%		Poorly Prepared
0	0.00%		Not Prepared
0	Respondents		

		orepared you in the following rates interdisciplinary teachin	NCTE standards Candidates plan instruction which, when g methods and materials.
Count		Percent	
0	0.00%		Thoroughly Prepared
0	0.00%		Well Prepared
0	0.00%		Adequately Prepared
0	0.00%		Poorly Prepared
0	0.00%		Not Prepared
0	Respondents		
research, and practice in E	inglish Language Arts to plai and contemporary technolog	n standardsbased, coherent a	NCTE standards Candidates use their knowledge of theory, and relevant composing experiences that utilize individual and ing of writing processes and strategies in different genres for a
Count		Percent	
0	0.00%		Thoroughly Prepared
0	0.00%		Well Prepared
0	0.00%		Adequately Prepared
0	0.00%		Poorly Prepared
0	0.00%		Not Prepared
0	Respondents		
Candidates are able to res writers over time. Count	pond to student writing in pro	ocess and to finished texts in	sk, and are consistent with current research and theory. ways that engage students' ideas and encourage their growth as
0	0.00%		Thoroughly Prepared
0	0.00%		Well Prepared
0	0.00%		Adequately Prepared
0	0.00%		Poorly Prepared
0	0.00%		Not Prepared
0	Respondents		
			NCTE standards Candidates design instruction related to the text of students' writing for different audiences, purposes, and
Count		Percent	
0	0.00%		Thoroughly Prepared
0	0.00%		Well Prepared
0	0.00%		Adequately Prepared
0	0.00%		Poorly Prepared
0	0.00%		Not Prepared
0	Respondents		

Count		Percent	
0	0.00%		Thoroughly Prepared
0	0.00%		Well Prepared
0	0.00%		Adequately Prepared
0	0.00%		Poorly Prepared
0	0.00%		Not Prepared
0	Respondents		
ckgrounds. Count		Percent	
		Percent	
0	0.00%		Thoroughly Prepared
0	0.00%		Well Prepared
0	0.00%		Adequately Prepared
0	0.00%		Poorly Prepared
0	0.00%		Not Prepared
0	Respondents		
dividual differences, ider		ge for literacy learning to	owing NCTE standards Candidates use data about their students' o create inclusive learning environments that contextualize curriculum LA.
0	0.00%		Thoroughly Prepared
0	0.00%		Well Prepared
0	0.00%		Adequately Prepared
0	0.00%		Poorly Prepared
0	0.00%		Not Prepared
	Respondents		

Percent

Thoroughly Prepared

Adequately Prepared

Well Prepared

Poorly Prepared

Not Prepared

0.00%

0.00%

0.00%

0.00%

0.00%

Count

0

0

0

0 Respondents

0192 Please indicate how	wwell your English program	oronared you in the follo	owing NCTE standards Candidates select, create, and use a variety of
nstructional strategies and student learning in English	d teaching resources, includi	ng contemporary technology	ologies and digital media, consistent with what is currently known about
Count		Percent	
0	0.00%		Thoroughly Prepared
0	0.00%		Well Prepared
0	0.00%		Adequately Prepared
0	0.00%		Poorly Prepared
0	0.00%		Not Prepared
0	Respondents		
anguage arts and literacy nclusive, equitable society	instruction that promotes so	cial justice and critical e	owing NCTE standards Candidates plan and implement English engagement with complex issues related to maintaining a diverse,
Count		Percent	
0	0.00%		Thoroughly Prepared
0	0.00%		Well Prepared
0	0.00%		Adequately Prepared
0	0.00%		Poorly Prepared
0	0.00%		Not Prepared
0	Respondents		
esearch to plan instruction expression, age, appearar	n responsive to students' loc	al, national and internat	owing NCTE standards Candidates use knowledge of theories and cional histories, individual identities (e.g., race, ethnicity, gender economic status, and community environment), and languages/dialects
Count		Percent	
0	0.00%		Thoroughly Prepared
0	0.00%		Well Prepared
0	0.00%		Adequately Prepared
0	0.00%		Poorly Prepared
0	0.00%		Not Prepared
0	Respondents		
	wwell your English program		owing NCTE standards Candidates model literate and ethical practices: LA.
Count		Percent	
0	0.00%		Thoroughly Prepared

Well Prepared

Poorly Prepared

Not Prepared

Adequately Prepared

0.00%

0.00%

0.00%

0.00%

0

0

0 Respondents

,	, , , , ,	following NCTE standards Candidates engage in and reflect on a variety iness for leadership, collaboration, ongoing professional development, and
Count	Percent	

Count		Percent	
0	0.00%		Thoroughly Prepared
0	0.00%		Well Prepared
0	0.00%		Adequately Prepared
0	0.00%		Poorly Prepared
0	0.00%		Not Prepared
0	Respondents		

Q187. Please indicate how successfully your Science program prepared you in the following NSTA standards. - Use and apply the major concepts, principles, theories, laws, and interrelationships of their fields of licensure and supporting fields.

Count		Percent	
0	0.00%		Thoroughly Prepared
0	0.00%		Well Prepared
0	0.00%		Adequately Prepared
0	0.00%		Poorly Prepared
0	0.00%		Not Prepared
0	Respondents		

Q188. Please indicate how successfully your Science program prepared you in the following NSTA standards. - Explain the nature of science and the cultural norms and values inherent to the current and historical development of scientific knowledge.

Count		Percent	
0	0.00%		Thoroughly Prepared
0	0.00%		Well Prepared
0	0.00%		Adequately Prepared
0	0.00%		Poorly Prepared
0	0.00%		Not Prepared
0	Respondents		

Q189. Please indicate how successfully your Science program prepared you in the following NSTA standards. - Demonstrate knowledge of crosscutting concepts, disciplinary core ideas, practices of science and engineering, the supporting role of science-specific technologies, and contributions of diverse populations to science.

Count		Percent	
0	0.00%		Thoroughly Prepared
0	0.00%		Well Prepared
0	0.00%		Adequately Prepared
0	0.00%		Poorly Prepared
0	0.00%		Not Prepared
0	Respondents		

			e following NSTA standards Demonstrate knowledge of how to content for teaching their licensure level PK-12 students.
Count		Percent	
0	0.00%		Thoroughly Prepared
0	0.00%		Well Prepared
0	0.00%		Adequately Prepared
0	0.00%		Poorly Prepared
0	0.00%		Not Prepared
0	Respondents		
of appropriate, student-cen		t science disciplinary-base	e following NSTA standards Using science standards and a variety d instructional approaches that follow safety procedures and sutting concepts.
Count		Percent	
0	0.00%		Thoroughly Prepared
0	0.00%		Well Prepared
0	0.00%		Adequately Prepared
0	0.00%		Poorly Prepared
0	0.00%		Not Prepared
0	Respondents		
students in applying science Count	e practices, clarifying relation	nships, and identifying nati Percent	ural patterns from empirical experiences.
0	0.00%		Thoroughly Prepared
0	0.00%		Well Prepared
0	0.00%		Adequately Prepared
0	0.00%		Poorly Prepared
0	0.00%		Not Prepared
0	Respondents		
Q193. Please indicate how of science learning whereir	r successfully your Science ր n all students design, constr	uct, test and optimize possi	e following NSTA standards Using engineering practices in support ble solutions to a problem.
Count		Percent	
0	0.00%		Thoroughly Prepared
0	0.00%		Well Prepared
0	0.00%		Adequately Prepared
0	0.00%		Poorly Prepared
0	0.00%		Not Prepared
0	Respondents		

strategies to support instru	Chonal decision making that	identines and addresses :	student misunderstandings, prior knowledge, and harve conceptions.
Count		Percent	
0	0.00%		Thoroughly Prepared
0	0.00%		Well Prepared
0	0.00%		Adequately Prepared
0	0.00%		Poorly Prepared
0	0.00%		Not Prepared
0	Respondents		
	successfully your Science p		he following NSTA standards Integrating science-specific ngineering
Count		Percent	
0	0.00%		Thoroughly Prepared
0	0.00%		Well Prepared
0	0.00%		Adequately Prepared
0	0.00%		Poorly Prepared
0	0.00%		Not Prepared
0	Respondents		
	employ strategies that demo es that foster an inclusive, ed		nd understanding of how to select appropriate teaching and ironment
0	0.00%	reiceilt	Thoroughly Prepared
0	0.00%		Well Prepared
0	0.00%		Adequately Prepared
0	0.00%		Poorly Prepared
0	0.00%		Not Prepared
0	Respondents		
			he following NSTA standards Plan learning experiences for all within their fields of licensure.
Count		Percent	
0	0.00%		Thoroughly Prepared
0	0.00%		Well Prepared
0	0.00%		Adequately Prepared
0	0.00%		Poorly Prepared
0	0.00%		Not Prepared
0	Respondents		

Q194. Please indicate how successfully your Science program prepared you in the following NSTA standards. - Aligning instruction and assessment

	ities to investigate, collabora		following NSTA standards Plan lessons in which all students learn from mistakes, and defend their own explanations of: scientific
Count		Percent	
0	0.00%		Thoroughly Prepared
0	0.00%		Well Prepared
0	0.00%		Adequately Prepared
0	0.00%		Poorly Prepared
0	0.00%		Not Prepared
0	Respondents		
the abilities of all students		iques for the procurement,	following NSTA standards Implement activities appropriate for preparation, use, storage, dispensing, supervision, and disposal of
Count		Percent	
0	0.00%		Thoroughly Prepared
0	0.00%		Well Prepared
0	0.00%		Adequately Prepared
0	0.00%		Poorly Prepared
0	0.00%		Not Prepared
0	Respondents		
hazardous situations include	ding overcrowding; implemen	nt emergency procedures; n	following NSTA standards Demonstrate an ability to: recognize naintain safety equipment; provide adequate student instruction and and national guidelines, appropriate legal state and national safety
Count		Percent	
0	0.00%		Thoroughly Prepared
0	0.00%		Well Prepared
0	0.00%		Adequately Prepared
0	0.00%		Poorly Prepared
0	0.00%		Not Prepared
0	Respondents		
with respect to safe and hu	umane treatment of all living	organisms in and out of the	following NSTA standards Demonstrate ethical decision-making classroom, and comply with the legal restrictions and best ant to their fields of licensure.
Count		Percent	
0	0.00%		Thoroughly Prepared
0	0.00%		Well Prepared
0	0.00%		Adequately Prepared
0	0.00%		Poorly Prepared
0	0.00%		Not Prepared
0	Respondents		

Q202. Please indicate how successfully your Science program prepared you in the following NSTA standards Implement assessments that show all
students have learned and can apply disciplinary knowledge, nature of science, science and engineering practices, and crosscutting concepts in
practical, authentic, and real-world situations

Count		Percent	
0	0.00%		Thoroughly Prepared
0	0.00%		Well Prepared
0	0.00%		Adequately Prepared
0	0.00%		Poorly Prepared
0	0.00%		Not Prepared
0	Respondents		

Q203. Please indicate how successfully your Science program prepared you in the following NSTA standards. - Collect, organize, analyze, and reflect on formative and summative evidence and use those data to inform future planning and teaching

		•	
Count		Percent	
0	0.00%		Thoroughly Prepared
0	0.00%		Well Prepared
0	0.00%		Adequately Prepared
0	0.00%		Poorly Prepared
0	0.00%		Not Prepared
0	Respondents		

Q204. Please indicate how successfully your Science program prepared you in the following NSTA standards. - Analyze science-specific assessment data based upon student demographics, categorizing the levels of learner knowledge, and reflect on results for subsequent lesson plans.

Count		Percent	
0	0.00%		Thoroughly Prepared
0	0.00%		Well Prepared
0	0.00%		Adequately Prepared
0	0.00%		Poorly Prepared
0	0.00%		Not Prepared
0	Respondents		

Q205. Please indicate how successfully your Science program prepared you in the following NSTA standards. - Engage in critical reflection on their own science teaching to continually improve their instructional effectiveness.

Count		Percent	
0	0.00%		Thoroughly Prepared
0	0.00%		Well Prepared
0	0.00%		Adequately Prepared
0	0.00%		Poorly Prepared
0	0.00%		Not Prepared
0	Respondents		

Q206. Please indicate how successfully your Science program prepared you in the following NSTA standards Participate in professional development opportunities to deepen their science content knowledge and practices.				
Count		Percent		
0	0.00%		Thoroughly Prepared	
0	0.00%		Well Prepared	
0	0.00%		Adequately Prepared	
0	0.00%		Poorly Prepared	
0	0.00%		Not Prepared	
0	Respondents			

Q207. Please indicate how successfully your Science program prepared you in the following NSTA standards. - Participate in professional development opportunities to expand their science-specific pedagogical knowledge.

Count		Percent	
0	0.00%		Thoroughly Prepared
0	0.00%		Well Prepared
0	0.00%		Adequately Prepared
0	0.00%		Poorly Prepared
0	0.00%		Not Prepared
0	Respondents		

Q208. Please indicate how successfully your Middle Level program prepared you in the following AMLE standards. - Middle level teacher candidates demonstrate a comprehensive knowledge of young adolescent development.

Count		Percent	
1	100.00%		Thoroughly Prepared
0	0.00%		Well Prepared
0	0.00%		Adequately Prepared
0	0.00%		Poorly Prepared
0	0.00%		Not Prepared
1	Respondents		

Q209. Please indicate how successfully your Middle Level program prepared you in the following AMLE standards. - Middle level teacher candidates demonstrate their understanding of the implications of diversity on the development of young adolescents.

Count		Percent	
1	100.00%		Thoroughly Prepared
0	0.00%		Well Prepared
0	0.00%		Adequately Prepared
0	0.00%		Poorly Prepared
0	0.00%		Not Prepared
1	Respondents		

Q210. Please indicate how successfully your Middle Level program prepared you in the following AMLE standards. - Middle level teacher candidates use their knowledge of young adolescent development when planning and implementing middle level curriculum and when selecting and using instructional strategies.

Count		Percent	
0	0.00%		Thoroughly Prepared
0	0.00%		Well Prepared
0	0.00%		Adequately Prepared
0	0.00%		Poorly Prepared
0	0.00%		Not Prepared
0	Respondents		

Q211. Please indicate how successfully your Middle Level program prepared you in the following AMLE standards. - Middle level teacher candidates apply their knowledge of young adolescent development when making decisions about their respective roles in creating and maintaining developmentally responsive learning environments.

Count		Percent	
1	100.00%		Thoroughly Prepared
0	0.00%		Well Prepared
0	0.00%		Adequately Prepared
0	0.00%		Poorly Prepared
0	0.00%		Not Prepared
1	Respondents		

Q212. Please indicate how successfully your Middle Level program prepared you in the following AMLE standards. - Middle level teacher candidates demonstrate a depth and breadth of subject matter content knowledge in the subjects they teach

Count		Percent	
1	100.00%		Thoroughly Prepared
0	0.00%		Well Prepared
0	0.00%		Adequately Prepared
0	0.00%		Poorly Prepared
0	0.00%		Not Prepared
1	Respondents		

Q213. Please indicate how successfully your Middle Level program prepared you in the following AMLE standards. - They incorporate information literacy skills and state-of-the-art technologies into teaching their subjects.

Count		Percent	
1	100.00%		Thoroughly Prepared
0	0.00%		Well Prepared
0	0.00%		Adequately Prepared
0	0.00%		Poorly Prepared
0	0.00%		Not Prepared
1	Respondents		

Q214. Please indicate how successfully your Middle Level program prepared you in the following AMLE standards. - Middle level teacher candidates use their knowledge of local, state, national, and common core standards to frame their teaching.

Count		Percent	
1	100.00%		Thoroughly Prepared
0	0.00%		Well Prepared
0	0.00%		Adequately Prepared
0	0.00%		Poorly Prepared
0	0.00%		Not Prepared
1	Respondents		

Q215. Please indicate how successfully your Middle Level program prepared you in the following AMLE standards. - Middle level teacher candidates demonstrate the interdisciplinary nature of knowledge by helping all young adolescents make connections among subject areas.

Count		Percent	
1	100.00%		Thoroughly Prepared
0	0.00%		Well Prepared
0	0.00%		Adequately Prepared
0	0.00%		Poorly Prepared
0	0.00%		Not Prepared
1	Respondents		

Q216. Please indicate how successfully your Middle Level program prepared you in the following AMLE standards. - Middle level teacher candidates demonstrate an understanding of the philosophical foundations of developmentally responsive middle level programs and schools.

Count		Percent	
1	100.00%		Thoroughly Prepared
0	0.00%		Well Prepared
0	0.00%		Adequately Prepared
0	0.00%		Poorly Prepared
0	0.00%		Not Prepared
1	Respondents		

Q217. Please indicate how successfully your Middle Level program prepared you in the following AMLE standards. - Middle level teacher candidates utilize their knowledge of the effective components of middle level programs and schools to foster equitable educational practices and to enhance learning for all students (e.g., race, ethnicity, culture, age, appearance, ability, sexual orientation, socioeconomic status, family composition).

Count		Percent	
1	100.00%		Thoroughly Prepared
0	0.00%		Well Prepared
0	0.00%		Adequately Prepared
0	0.00%		Poorly Prepared
0	0.00%		Not Prepared
1	Respondents		

Q218. Please indicate how successfully your Middle Level program prepared you in the following AMLE standards. - Middle level teacher candidates use their knowledge of instruction and assessment strategies that are especially effective in the subjects they teach.

Count		Percent	
1	100.00%		Thoroughly Prepared
0	0.00%		Well Prepared
0	0.00%		Adequately Prepared
0	0.00%		Poorly Prepared
0	0.00%		Not Prepared
1	Respondents		

Q219. Please indicate how successfully your Middle Level program prepared you in the following AMLE standards. - Middle level teacher candidates employ a wide variety of effective teaching, learning, and assessment strategies.

Count		Percent	
1	100.00%		Thoroughly Prepared
0	0.00%		Well Prepared
0	0.00%		Adequately Prepared
0	0.00%		Poorly Prepared
0	0.00%		Not Prepared
1	Respondents		

Q220. Please indicate how successfully your Middle Level program prepared you in the following AMLE standards. - Middle level teacher candidates develop and administer assessments and use them as formative and summative tools to create meaningful learning experiences by assessing prior learning, implementing effective lessons, reflecting on young adolescent learning, and adjusting instruction based on the knowledge gained.

Count		Percent	
1	100.00%		Thoroughly Prepared
0	0.00%		Well Prepared
0	0.00%		Adequately Prepared
0	0.00%		Poorly Prepared
0	0.00%		Not Prepared
1	Respondents		

Q221. Please indicate how successfully your Middle Level program prepared you in the following AMLE standards. - Middle level teacher candidates demonstrate their ability to motivate all young adolescents and facilitate their learning through a wide variety of developmentally responsive materials and resources

Count		Percent	
1	100.00%		Thoroughly Prepared
0	0.00%		Well Prepared
0	0.00%		Adequately Prepared
0	0.00%		Poorly Prepared
0	0.00%		Not Prepared
1	Respondents		

Q222. Please indicate how successfully your Middle Level program prepared you in the following AMLE standards. - Middle level teacher candidates understand, reflect on, and are successful in their unique roles as middle level professionals (e.g., members of teaching teams and advisors to young adolescents).

Count		Percent	
1	100.00%		Thoroughly Prepared
0	0.00%		Well Prepared
0	0.00%		Adequately Prepared
0	0.00%		Poorly Prepared
0	0.00%		Not Prepared
1	Respondents		

Q223. Please indicate how successfully your Middle Level program prepared you in the following AMLE standards. - Middle level teacher candidates serve as advocates for all young adolescents and for developmentally responsive schooling practices.

Count		Percent	
1	100.00%		Thoroughly Prepared
0	0.00%		Well Prepared
0	0.00%		Adequately Prepared
0	0.00%		Poorly Prepared
0	0.00%		Not Prepared
1	Respondents		

Q224. Please indicate how successfully your Middle Level program prepared you in the following AMLE standards. - Middle level teacher candidates understand and value the ways diverse family structures and cultural backgrounds influence and enrich learning.

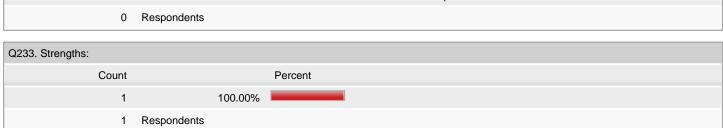
Count		Percent	
1	100.00%		Thoroughly Prepared
0	0.00%		Well Prepared
0	0.00%		Adequately Prepared
0	0.00%		Poorly Prepared
0	0.00%		Not Prepared
1	Respondents		

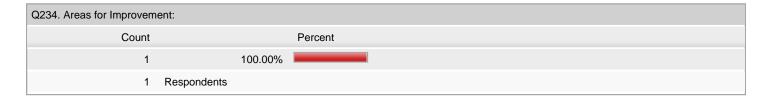
Q225. Please indicate how successfully your Middle Level program prepared you in the following AMLE standards. - Middle level teacher candidates demonstrate positive orientations toward teaching young adolescents and model high standards of ethical behavior and professional competence.

Count		Percent	
1	100.00%		Thoroughly Prepared
0	0.00%		Well Prepared
0	0.00%		Adequately Prepared
0	0.00%		Poorly Prepared
0	0.00%		Not Prepared
1	Respondents		

Q226. Please indicate how successfully your Reading Specialist program prepared you in the following ILA standards Candidates demonstrate knowledge of the theoretical, historical, and evidence-based foundations of literacy and language and the ways in which they interrelate and the role of literacy professionals in schools.							
Count		Percent					
0	0.00%		Thoroughly Prepared				
0	0.00%		Well Prepared				
0	0.00%		Adequately Prepared				
0	0.00%		Poorly Prepared				
0	0.00%		Not Prepared				
0	Respondents						
Q227. Please indicate how successfully your Reading Specialist program prepared you in the following ILA standards Candidates use foundational knowledge to critique and implement literacy curricula to meet the needs of all learners and to design, implement, and evaluate evidence-based literacy instruction for all learners.							
Count		Percent					
0	0.00%		Thoroughly Prepared				
0	0.00%		Well Prepared				
0	0.00%		Adequately Prepared				
0	0.00%		Poorly Prepared				
0	0.00%		Not Prepared				
0	Respondents						
Q228. Please indicate how successfully your Reading Specialist program prepared you in the following ILA standards Candidates understand, select, and use valid, reliable, fair, and appropriate assessment tools to screen, diagnose, and measure student literacy achievement; inform instruction and evaluate interventions; participate in professional learning experiences; explain assessment results and advocate for appropriate literacy practices to relevant stakeholders.							
select, and use valid, relial instruction and evaluate in	ble, fair, and appropriate ass terventions; participate in pro	essment tools to screen, dia	gnose, and measure student literacy achievement; inform				
select, and use valid, relial instruction and evaluate in	ble, fair, and appropriate ass terventions; participate in pro	essment tools to screen, dia	gnose, and measure student literacy achievement; inform				
select, and use valid, relial instruction and evaluate in literacy practices to releva	ble, fair, and appropriate ass terventions; participate in pro	essment tools to screen, dia ofessional learning experience	gnose, and measure student literacy achievement; inform				
select, and use valid, relial instruction and evaluate in literacy practices to releva Count	ble, fair, and appropriate ass terventions; participate in pro nt stakeholders.	essment tools to screen, dia ofessional learning experience	gnose, and measure student literacy achievement; inform ces; explain assessment results and advocate for appropriate				
select, and use valid, relial instruction and evaluate in literacy practices to releva Count	ble, fair, and appropriate ass terventions; participate in pro nt stakeholders. 0.00%	essment tools to screen, dia ofessional learning experience	gnose, and measure student literacy achievement; inform ces; explain assessment results and advocate for appropriate Thoroughly Prepared				
select, and use valid, relial instruction and evaluate in literacy practices to releva Count 0	ble, fair, and appropriate ass terventions; participate in pro nt stakeholders. 0.00% 0.00%	essment tools to screen, dia ofessional learning experience	gnose, and measure student literacy achievement; inform ces; explain assessment results and advocate for appropriate Thoroughly Prepared Well Prepared				
select, and use valid, relial instruction and evaluate in literacy practices to releva Count 0 0	ble, fair, and appropriate ass terventions; participate in pro nt stakeholders. 0.00% 0.00% 0.00%	essment tools to screen, dia ofessional learning experience	gnose, and measure student literacy achievement; informoses; explain assessment results and advocate for appropriate Thoroughly Prepared Well Prepared Adequately Prepared				
select, and use valid, relial instruction and evaluate in literacy practices to releva Count 0 0 0	ble, fair, and appropriate ass terventions; participate in pront nt stakeholders. 0.00% 0.00% 0.00% 0.00%	essment tools to screen, dia ofessional learning experience	gnose, and measure student literacy achievement; inform ces; explain assessment results and advocate for appropriate Thoroughly Prepared Well Prepared Adequately Prepared Poorly Prepared				
select, and use valid, relial instruction and evaluate in literacy practices to releva Count 0 0 0 0 Q229. Please indicate how knowledge of research, relial	ble, fair, and appropriate ass terventions; participate in pro nt stakeholders. 0.00% 0.00% 0.00% 0.00% Respondents v successfully your Reading levant theories, pedagogies, diversity as central to studer	Percent Specialist program prepared essential concepts of divers	gnose, and measure student literacy achievement; inform ces; explain assessment results and advocate for appropriate Thoroughly Prepared Well Prepared Adequately Prepared Poorly Prepared				
select, and use valid, relial instruction and evaluate in literacy practices to releva Count Count 0 0 0 0 Q229. Please indicate how knowledge of research, relunderstanding all forms of	ble, fair, and appropriate ass terventions; participate in pro nt stakeholders. 0.00% 0.00% 0.00% 0.00% Respondents v successfully your Reading levant theories, pedagogies, diversity as central to studer	Percent Specialist program prepared essential concepts of divers	gnose, and measure student literacy achievement; inform ces; explain assessment results and advocate for appropriate Thoroughly Prepared Well Prepared Adequately Prepared Poorly Prepared Not Prepared you in the following ILA standards Candidates demonstrate ity and equity; demonstrate and provide opportunities for				
select, and use valid, relial instruction and evaluate in literacy practices to relevance. Count Count 0 0 0 Q229. Please indicate how knowledge of research, relunderstanding all forms of equity at school, district, and	ble, fair, and appropriate ass terventions; participate in pro nt stakeholders. 0.00% 0.00% 0.00% 0.00% Respondents v successfully your Reading levant theories, pedagogies, diversity as central to studer	Percent Specialist program prepared essential concepts of diversits' identities; create classroom	gnose, and measure student literacy achievement; inform ces; explain assessment results and advocate for appropriate Thoroughly Prepared Well Prepared Adequately Prepared Poorly Prepared Not Prepared you in the following ILA standards Candidates demonstrate ity and equity; demonstrate and provide opportunities for				
select, and use valid, relial instruction and evaluate in literacy practices to releva Count Count 0 0 0 Q229. Please indicate how knowledge of research, relunderstanding all forms of equity at school, district, and Count	ble, fair, and appropriate assiterventions; participate in pront stakeholders. 0.00% 0.00% 0.00% 0.00% Respondents v successfully your Reading levant theories, pedagogies, diversity as central to studer and community levels.	Percent Specialist program prepared essential concepts of diversits' identities; create classroom	gnose, and measure student literacy achievement; informoses; explain assessment results and advocate for appropriate Thoroughly Prepared Well Prepared Adequately Prepared Poorly Prepared Not Prepared you in the following ILA standards Candidates demonstrate ity and equity; demonstrate and provide opportunities for oms and schools that are inclusive and affirming; advocate for				
select, and use valid, relial instruction and evaluate in literacy practices to releva Count Count 0 0 0 0 Q229. Please indicate how knowledge of research, relunderstanding all forms of equity at school, district, all Count Count	ble, fair, and appropriate assiterventions; participate in pront stakeholders. 0.00% 0.00% 0.00% 0.00% Respondents v successfully your Reading levant theories, pedagogies, diversity as central to studer nd community levels. 0.00%	Percent Specialist program prepared essential concepts of diversits' identities; create classroom	gnose, and measure student literacy achievement; inform ces; explain assessment results and advocate for appropriate Thoroughly Prepared Well Prepared Adequately Prepared Poorly Prepared Not Prepared you in the following ILA standards Candidates demonstrate ity and equity; demonstrate and provide opportunities for coms and schools that are inclusive and affirming; advocate for				
select, and use valid, relial instruction and evaluate in literacy practices to relevance Count	ble, fair, and appropriate assiterventions; participate in pront stakeholders. 0.00% 0.00% 0.00% 0.00% Respondents v successfully your Reading levant theories, pedagogies, diversity as central to studer nd community levels. 0.00% 0.00%	Percent Specialist program prepared essential concepts of diversits' identities; create classroom	gnose, and measure student literacy achievement; inform ces; explain assessment results and advocate for appropriate Thoroughly Prepared Well Prepared Adequately Prepared Poorly Prepared Not Prepared you in the following ILA standards Candidates demonstrate ity and equity; demonstrate and provide opportunities for oms and schools that are inclusive and affirming; advocate for Thoroughly Prepared Well Prepared				
select, and use valid, relial instruction and evaluate in literacy practices to releva Count Count 0 0 0 Q229. Please indicate how knowledge of research, relunderstanding all forms of equity at school, district, at Count Count 0 0 0	ble, fair, and appropriate ass terventions; participate in pro nt stakeholders. 0.00% 0.00% 0.00% 0.00% Respondents v successfully your Reading levant theories, pedagogies, diversity as central to studer nd community levels. 0.00% 0.00% 0.00% 0.00%	Percent Specialist program prepared essential concepts of diversits' identities; create classroom	gnose, and measure student literacy achievement; inform ces; explain assessment results and advocate for appropriate Thoroughly Prepared Well Prepared Adequately Prepared Poorly Prepared Not Prepared you in the following ILA standards Candidates demonstrate ity and equity; demonstrate and provide opportunities for oms and schools that are inclusive and affirming; advocate for Thoroughly Prepared Well Prepared Well Prepared Adequately Prepared				

Q230. Please indicate how successfully your Reading Specialist program prepared you in the following ILA standards Candidates meet the developmental needs of all learners and collaborate with school personnel to use a variety of print and digital materials to engage and motivate all learners; integrate digital technologies in appropriate, safe, and effective ways; foster a positive climate that supports a literacy-rich learning environment.						
Count		Percent				
0	0.00%		Thoroughly Prepared			
0	0.00%		Well Prepared			
0	0.00%		Adequately Prepared			
0	0.00%		Poorly Prepared			
0	0.00%		Not Prepared			
0	Respondents					
			I you in the following ILA standards Candidates recognize the career-long leadership roles and responsibilities.			
0	0.00%		Thoroughly Prepared			
0	0.00%		Well Prepared			
0	0.00%		Adequately Prepared			
0	0.00%		Poorly Prepared			
0	0.00%		Not Prepared			
0	Respondents					
Q232. Please indicate how successfully your Reading Specialist program prepared you in the following ILA standards Candidates apply theory and best practice in multiple supervised practicum/clinical experiences						
Count		Percent				
0	0.00%		Thoroughly Prepared			
0	0.00%		Well Prepared			
0	0.00%		Adequately Prepared			
0	0.00%		Poorly Prepared			
0	0.00%		Not Prepared			
0	Respondents					





Q235. Given the same career goals and appropriate financial support, I would choose to complete this teacher preparation program again.						
Count		Percent				
1	50.00%		Strongly Agree			
1	50.00%		Agree			
0	0.00%		N/A			
0	0.00%		Disagree			
0	0.00%		Strongly Disagree			
2	Respondents					